

FIM CEV REPSOL.Albacete

29 - 30 April 2017

Circuito de Albacete

Length: 3550 metros Results Qualifying Practice 1 GB Moto3

Pos.	N.	Rider	Team	Motorcycle	Nat.	Best Lap	iL	Laps	Gap	Interval	Speed	Tyr.	Cat.
1	76	YURCHENKO,Makar	Reale Avintia Ac.	KTM	KAZ	01:43,260	20	20			123,77	Du	
2	20	GARCIA,José J.	Fau55 Racing	KTM	SPA	01:43,292	22	22	00:00,032	00:00,032	123,73	Du	
3	33	KUNII,Yuki	Asia Talent Team	Honda	JPN	01:43,594	19	20	00:00,334	00:00,302	123,37	Du	
4	21	LOPEZ,Alonso	Ju.T.Estrella Galici	Honda	SPA	01:43,817	9	14	00:00,557	00:00,223	123,1	Du	
5	14	GARCIA,Sergio	Ju.T.Estrella Galici	Honda	SPA	01:43,912	18	19	00:00,652	00:00,095	122,99	Du	
6	12	SALAC,Filip	Montaze Broz RT	KTM	CZE	01:43,929	17	17	00:00,669	00:00,017	122,97	Du	
7	31	MASAKI,Kazuki	Asia Talent Team	Honda	JPN	01:43,973	19	19	00:00,713	00:00,044	122,92	Du	
8	88	IERACI,Brunopalazzese	TM R.Factory Team	TM Racing	ITA	01:43,985	15	16	00:00,725	00:00,012	122,9	Du	
9	81	VIU,Aleix	42Motorsport	KTM	SPA	01:44,050	11	17	00:00,790	00:00,065	122,83	Du	
10	9	KASMAYUDIN,Kasma	Petronas Sprinta R.	Honda	MAL	01:44,385	19	19	00:01,125	00:00,335	122,43	Du	
11	82	NEPA,Stefano	Leopard Junior Team	Honda	ITA	01:44,406	17	19	00:01,146	00:00,021	122,41	Du	
12	47	POLANCO, Aarón	Leopard Junior T.	Honda	SPA	01:45,004	17	17	00:01,744	00:00,598	121,71	Du	
13	99	LORENTE, Angel	Cuna de Campeones	Mir Racing	SPA	01:45,133	11	17	00:01,873	00:00,129	121,56	Du	
14	67	RIU,Gerard	Mahindra Laglisse	Mahindra	SPA	01:45,168	19	19	00:01,908	00:00,035	121,52	Du	
15	11	JONES,Daniel	R.Steps Foundation/K	KTM	GBR	01:45,896	13	19	00:02,636	00:00,728	120,68	Du	
16	16	RUIZ,Alex	MRW-Mahindra-Aspar	Mahindra	SPA	01:46,087	11	12	00:02,827	00:00,191	120,47	Du	
17	50	DUPASQUIER, Jason	CarXpert Interwetten	KTM	SWI	01:46,190	16	16	00:02,930	00:00,103	120,35	Du	
18	27	CASADEI,Mattia	SIC58 Squadra Corse	Honda	ITA	01:46,244	5	5	00:02,984	00:00,054	120,29	Du	
19	65	OWENS, Josh	Promoracing	Kalex	GBR	01:46,684	12	12	00:03,424	00:00,440	119,79	Du	
20	19	FLORIDO,Rufino	Mahindra Laglisse	Mahindra	SPA	01:47,740	17	18	00:04,480	00:01,056	118,62	Du	
21	29	LUCHEL,Lyvann	Larresport	Mahindra	FRA	01:50,680	6	15	00:07,420	00:02,940	115,47	Du	
22	48	CAVALIERE, Andrea	JHK T-Shirt	Husqvarna	ITA	01:50,890	4	6	00:07,630	00:00,210	115,25	Du	
23	2	SU,Heng	Promoracing	KTM	CHN	01:51,338	7	16	00:08,078	00:00,448	114,79	Du	

Circuito de Albacete Final Of	icial Provisional Official	Length: 3550 m. Hour: 11:10
JURY:	C.of the Course:	C.Timekeeper:
Hour:	Hour:	Hour: 11:52:34





















Circuito de Albacete

29 - 30 April 2017

FIM CEV REPSOL.Albacete

	2 - SU,Heng			P.Vmax: 21	T. Ideal: 01	-		NULL		00:36,624	-		11:48:53
V	Tiempo	Sector 1	Sector 2		V.Max	Hora		01:46,502		00:35,964	•	166,96	11:50:39
	START		00:39,598		Villiax	11:12:27		12 - SALAC,Fi	lip		P.Vmax: 3	T. Ideal: 01	:43,720
	02:00,942		00:38,227		158,68	11:14:28	٧.	Tiempo	Sector 1	Sector 2	Sector 3	V.Max	Hora
3	01:52,517	00:45,623	00:37,585	00:29,309	159,56	11:16:20	1	START		00:37,516			11:12:16
4	01:52,569	00:45,593	00:37,957	00:29,019	157,81	11:18:13	2	01:46,757	00:42,948	00:36,316	00:27,493	161,34	11:14:03
	01:53,199		00:37,624			11:20:06		01:45,918		00:35,817			11:15:49
	01:59,393		00:37,491			11:22:06		01:45,797		00:35,924			11:17:35
	01:51,338		00:37,445			11:23:57		01:44,920		00:35,353			11:19:20
8	PIT		00:37,940		160,00	11:26:00		PIT	,	00:36,338	,	164,57	11:21:18
	09:07,385		00:37,950 00:38,304		160.00	11:35:07 11:37:06		06:55,994 PIT		00:37,625	•	16/ 10	11:28:14 11:30:08
	01:58,957 PIT		00:38,220		•	11:37:00		PIT		00:36,920 00:38,196		104,10	11:33:50
	04:22,271		00:38,156		137,30	11:43:33		PIT		00:36,602	•		11:37:57
	01:55,392		00:40,210		158 24	11:45:28		03:19,706		00:36,029			11:41:16
	01:52,325		00:37,863			11:47:21		01:45,133		00:35,635		165.04	11:43:01
	01:53,675	-	00:37,677	•		11:49:14		01:49,260		00:36,261	•		11:44:51
16	01:51,797	00:45,200	00:37,598	00:28,999	158,24	11:51:06	14	01:44,397	00:41,811	00:35,518	00:27,068	163,17	11:46:35
	9 - KASMAYU	DIN.Kasma		P.Vmax: 5	T. Ideal: 01	:44.067	15	01:44,041	00:41,686	00:35,332	00:27,023	165,52	11:48:19
V	Tiempo	Sector 1	Sector 2		V.Max	Hora	16	01:44,093	00:41,766	00:35,059	00:27,268	163,64	11:50:03
	START		00:40,820		Villiax	11:12:33	17	01:43,929	00:41,638	00:35,101	00:27,190	166,96	11:51:47
	01:52,480		00:40,020		160.89	11:14:25		14 - GARCIA,S	Sergio		P.Vmax: 2	T. Ideal: 01	:43,669
	01:48,766		00:36,721			11:16:14	٧.	Tiempo	Sector 1	Sector 2	Sector 3	V.Max	Hora
4	01:47,290	00:43,262	00:36,088	00:27,940	162,71	11:18:01	1	START	01:06,376	00:38,836	00:28,589		11:12:14
5	01:46,879	00:43,138	00:35,982	00:27,759	162,71	11:19:48	2	01:49,577	00:44,854	00:36,813	00:27,910	161,34	11:14:04
6	01:46,878	00:43,036	00:36,020	00:27,822		11:21:35	3	01:46,739	00:43,051	00:36,037	00:27,651	164,57	11:15:51
	01:46,479		00:35,859		,	11:23:22		01:45,191		00:35,457	•		11:17:36
	PIT		00:37,724	•	164,10	11:25:23		01:44,494		00:34,984			11:19:20
	07:59,752		00:38,545		100.17	11:33:23		01:44,383		00:35,125			11:21:05
	01:45,403		00:35,466			11:35:08		01:44,857		00:35,345			11:22:50
	01:46,279		00:35,577 00:37,969		•	11:36:55 11:38:59		NULL 01:45 510		00:35,872	•		11:24:39 11:26:24
	02:04,613 01:46,268		00:37,969			11:40:45		01:45,518 PIT		00:35,534 00:36,196			11:28:19
	01:40,200		00:35,522	•		11:42:36		NULL		00:30,190	·	103,04	11:36:38
	01:48,126		00:36,390			11:44:24		01:44,194		00:35,144		165 99	11:38:22
	01:45,236	-	00:35,414	•		11:46:09		01:44,016		00:35,192	•		11:40:06
	01:45,504	-	00:35,436	•	162,71	11:47:54		01:44,169		00:35,052			11:41:50
18	01:44,920	00:41,904	00:35,739	00:27,277	164,10	11:49:39	15	01:44,415	00:42,472	00:34,980	00:26,963	166,96	11:43:35
19	01:44,385	00:42,222	00:35,174	00:26,989	164,10	11:51:24	16	01:44,144	00:42,051	00:35,002	00:27,091	166,96	11:45:19
	11 - JONES,Da	niel		P.Vmax: 3	T. Ideal: 01	:45,883		01:44,025	00:41,799	00:35,035	00:27,191		11:47:03
٧.	Tiempo	Sector 1	Sector 2	Sector 3	V.Max	Hora		01:43,912		00:34,955			11:48:47
	START		00:38,587			11:12:29		01:46,967	· · · · · · · · · · · · · · · · · · ·	00:35,299	· · · · · · · · · · · · · · · · · · ·		11:50:34
	01:49,666			00:28,267		11:14:19		16 - RUIZ,Alex			P.Vmax: 8	T. Ideal: 01	:45,632
3	01:49,563	00:45,134	00:36,446	00:27,983		11:16:08	٧.	Tiempo	Sector 1	Sector 2	Sector 3	V.Max	Hora
4	01:47,516		00:36,351		,	11:17:56		START		00:39,797			11:12:09
	01:47,169		00:36,259			11:19:43		01:49,824		00:37,324			11:13:59
	PIT		00:36,602		166,47	11:21:37		01:47,649		00:36,353			11:15:46
	05:54,964		00:42,149		10= 0 :	11:27:32		01:47,063		00:36,239			11:17:33
	01:50,213		00:37,227			11:29:22		01:46,393		00:35,935			11:19:20
	01:47,848		00:36,553			11:31:10		PIT		00:35,958		163,17	11:21:14 11:27:52
	01:47,053 01:46,758		00:36,097 00:36,195			11:32:57 11:34:44		NULL 01:46,763		00:36,693 00:36,268		163 64	11:27:52
	01:46,736		00:36,215			11:36:31		01:46,763			00.27,720 00:27,446		11:31:25
	01:45,896			00:27,401 00:27,394	•	11:38:17		NULL	,	00:30,003	,		11:33:22
	01:46,321		00:35,865	•		11:40:03		01:46,087		00:35,737			11:35:08
	01:46,193		00:35,885			11:41:49		01:46,688		00:36,136			11:36:54
	NULL		00:36,297		•	11:43:38	=	,	, -	-,	,	,	
	PIT		00:36,483			11:45:29							
				100									




























Circuito de Albacete / 29-30 April 2017

Circuito de Albacete

Circuito de Albacete

29 - 30 April 2017

FIM CEV REPSOL.Albacete

	19 - FLORIDO	,Rufino		P.Vmax: 16	T. Ideal: 01	1:47,708		01:44,399		00:35,152	,		11:40:04
٧	Tiempo	Sector 1	Sector 2	Sector 3	V.Max	Hora		01:49,239		00:36,558	· · · · · · · · · · · · · · · · · · ·		11:41:53
1	START	01:23,111	00:39,606	00:29,862		11:12:33		27 - CASADE	I,Mattia		P.Vmax: 16	T. Ideal: 01	:46,244
	01:53,991		00:38,737			11:14:27		Tiempo	Sector 1			V.Max	Hora
	01:56,660		00:37,836			11:16:24		START		00:42,454			11:12:45
	01:54,454		00:38,052			11:18:18		01:48,517		00:36,579			11:14:33
	01:52,981	,	00:38,621	,		11:20:11		01:47,574		00:36,342			11:16:21
	01:52,049		00:37,715	•		11:22:03		01:47,444		00:36,103		•	11:18:08
	01:51,266		00:37,443	·		11:23:55		01:46,244		00:35,881	00:27,495	160,00	11:19:55
	PIT 07:39,672		00:39,684 00:40,124		159,56	11:26:02 11:33:42		29 - LUCHEL,	Lyvann		P.Vmax: 23	T. Ideal: 01	:50,610
	01:53,195		00:40,124		160.00	11:35:35	٧.	Tiempo	Sector 1	Sector 2	Sector 3	V.Max	Hora
	01:51,709		00:37,156			11:37:27	1	START	09:01,667	00:41,412	00:30,313		11:20:14
	01:54,251		00:37,303	·		11:39:21	2	01:57,914		00:38,458	·	151,58	11:22:12
	01:49,743		00:36,775			11:41:11		01:51,653		00:37,856			11:24:04
	01:49,173		00:36,625			11:43:00		01:52,005		00:37,522	·		11:25:56
	01:48,484		00:36,534			11:44:49		01:51,516		00:37,672			11:27:47
	01:47,805		00:36,283			11:46:36		01:50,680		00:37,369	•		11:29:38
17	01:47,740	00:43,424	00:36,237	00:28,079	160,45	11:48:24		PIT		00:38,748		152,38	11:31:39
18	01:48,805	00:43,639	00:36,935	00:28,231	161,80	11:50:13		05:27,768		00:38,798	•	454.00	11:37:07
	20 - GARCIA,J	losé J.		P.Vmax: 11	T. Ideal: 01	1:43.137		01:52,531		00:38,121			11:38:59
V	Tiempo		Sector 2		V.Max	Hora		01:51,552 01:51,332		00:37,625			11:40:51
_	START		00:40,197		V.IVIQA	11:12:08		01:50,888		00:37,612 00:37,513	•		11:42:42 11:44:33
	01:49,619		00:36,983		160.45	11:12:00		01:50,815		00:37,313	•		11:44:33
	01:47,582		00:36,532	·		11:15:45		01:50,013		00:37,536			11:48:15
	01:46,469		00:35,947	·		11:17:32		NULL		00:37,330	•		11:50:16
	01:45,823	,	00:35,790	,		11:17:32		31 - MASAKI,		00.00,420	P.Vmax: 8	T. Ideal: 01	
	01:46,248	,	00:35,655	,	,	11:21:04							
	01:45,702		00:35,660	·		11:22:50		Tiempo		Sector 2		V.Max	Hora
	PIT		00:36,280			11:24:44		START		00:37,936	·		11:12:30
ć	03:54,988		00:37,424	·		11:28:39		PIT		00:37,944		164,57	11:14:29
10	01:45,080	00:42,691	00:35,253	00:27,136	163,64	11:30:24		PIT		00:37,887	•		11:17:07
11	01:44,745	00:42,345	00:35,348	00:27,052	162,25	11:32:09		03:03,036		00:37,427		100.01	11:20:11
12	01:44,565	00:42,139	00:35,318	00:27,108	164,10	11:33:54		01:47,872		00:36,440	·		11:21:58
13	01:43,878	00:41,757	00:35,135	00:26,986	164,57	11:35:37		01:46,897		00:36,029			11:23:45
14	NULL	00:44,838	00:35,511	00:27,777	164,10	11:37:26		01:46,352 PIT		00:36,004 00:36,480			11:25:32 11:27:25
	01:44,026		00:35,026	·		11:39:10		04:29,629		00:36,651	•	103,04	11:31:55
	01:43,947		00:35,230			11:40:53		01:48,421		00:36,756	·	165.04	11:33:43
	01:45,193		00:35,907	•		11:42:39		01:46,334		00:35,785			11:35:29
	01:44,720		00:35,532			11:44:23		01:45,607		00:35,703		•	11:37:15
	01:47,346		00:36,028			11:46:11		01:46,151		00:35,373			11:39:01
	01:43,828	,	00:34,999	,		11:47:55		01:45,938		00:35,652	•		11:40:47
	01:46,230		00:35,972			11:49:41		01:45,184		00:35,423	•		11:42:32
	01:43,292		00:34,704			11:51:24		01:45,021		00:35,569	•		11:44:17
	21 - LOPEZ,AI	onso		P.Vmax: 5	T. Ideal: 01	1:43,817		01:44,569		00:35,362			11:46:02
V	Tiempo	Sector 1	Sector 2	Sector 3	V.Max	Hora		01:44,134	00:42,076	00:35,212	00:26,846	165,04	11:47:46
1	START	00:51,943	00:38,167	00:27,801		11:11:58	19	01:43,973	00:41,879	00:35,160	00:26,934	165,52	11:49:30
2	01:47,027	00:43,477	00:36,081	00:27,469	162,71	11:13:46		33 - KUNII,Yu	ki		P.Vmax: 8	T. Ideal: 01	:43,564
	01:46,254		00:35,945			11:15:32		Tiempo	Sector 1	Sector 2		V.Max	Hora
	01:45,612		00:35,744			11:17:17		START		00:37,617		T INUA	11:12:01
	01:44,967		00:35,231			11:19:02		01:47,322		00:36,185	•	164 10	11:12:01
	01:45,041		00:35,586			11:20:47		01:47,778		00:36,610	•		11:15:37
	01:44,601		00:35,225			11:22:32		01:46,207		00:36,007			11:17:23
	01:44,056		00:35,175			11:24:16		01:46,057		00:36,100	•		11:17:23
	01:43,817		00:35,058			11:26:00		01:45,425		00:35,892	·		11:20:54
	PIT		00:37,841		164,57	11:27:58		01:44,821		00:35,558			11:22:39
	NULL		00:37,790		405.00	11:36:33		PIT		00:35,479			11:24:31
12	01:46,327	00:42,901	00:35,752	UU:27,674	165,99	11:38:19			,	-, -		- ,	- '





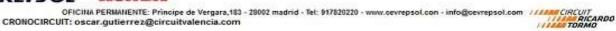
























Circuito de Albacete / 29-30 April 2017

Circuito de Albacete

Circuito de Albacete

29 - 30 April 2017

FIM CEV REPSOL.Albacete

			_	VOLLIAAV			Quu		101100 1 0	<u> </u>			
	06:48,934	•	00:36,784	·		11:31:20	(65 - OWENS,J	losh		P.Vmax: 16	T. Ideal: 01	:46,684
10	01:45,431		00:35,673		164,10	11:33:06	V	Tiempo	Sector 1	Sector 2	Sector 3	V.Max	Hora
11	01:45,652	00:42,254	00:36,083	00:27,315		11:34:51		START		00:38,689		VIIIUX	11:12:37
12	01:45,528		00:35,601		164,57	11:36:37						150.56	
13	01:44,456	00:42,039	00:35,386	00:27,031	165,04	11:38:21		01:52,242		00:37,589			11:14:29
14	01:44,211	00:41,828	00:35,329	00:27,054	165,04	11:40:06		01:51,388		00:37,455			11:16:21
15	01:44,271	00:41,950	00:35,187	00:27,134	165,52	11:41:50		01:49,261		00:36,821	•	•	11:18:10
16	01:44,028	00:41,888	00:35,111	00:27,029	164,57	11:43:34		01:47,515		00:36,059			11:19:58
17	NULL	00:44,116	00:35,684	00:27,030	165,52	11:45:21		01:48,418		00:36,886			11:21:46
18	01:43,708	00:41,782	00:34,993	00:26,933	165,04	11:47:04		01:47,636		00:36,427			11:23:34
	01:43,594	•		00:26,923		11:48:48		PIT		00:37,656	,	160,45	11:25:31
	01:45,133		00:35,228		165,52	11:50:33		09:34,692		00:38,138	•		11:35:05
	47 - POLANCO) Aarón	<u> </u>	P.Vmax: 13	T. Ideal: 01			01:48,810		00:36,775	,		11:36:54
			0					01:48,166		00:36,299	•		11:38:42
	Tiempo	Sector 1	Sector 2		V.Max	Hora	12	01:46,684	00:43,109	00:36,018	00:27,557	160,89	11:40:29
	START		00:38,567			11:12:22	(67 - RIU,Gerai	rd		P.Vmax: 11	T. Ideal: 01	:45,040
	01:49,779	•	00:37,127	·		11:14:12	٧.	Tiempo	Sector 1	Sector 2	Sector 3	V.Max	Hora
	01:48,683	•	00:36,881	•		11:16:01		START		00:39,955		VIIIIGA	11:12:35
	01:47,122	•	00:36,193	•		11:17:48		01:52,868		00:38,138		160.80	11:14:28
	01:46,863	•	00:36,139	•		11:19:35		01:52,000		00:37,690			11:14:20
	PIT		00:41,668	,	163,17	11:21:37		01:49,379		00:36,924			11:18:08
	11:40,979	•	00:38,982	•		11:33:18				00:37,057	,		11:20:04
	01:49,043		00:36,220			11:35:07		01:56,132 01:48,649		00:37,057			11:20:04
	NULL	,	00:36,650	,		11:36:58		01:48,649		00:36,381	,	,	11:21:53
10	01:46,986	00:43,275	00:36,052	00:27,659	163,17	11:38:45							
11	01:46,348	00:42,831	00:35,959	00:27,558	163,17	11:40:32		01:47,861		00:36,424	•		11:25:28
12	01:46,688	00:43,049	00:36,166	00:27,473	163,64	11:42:18		01:47,138		00:36,254			11:27:16
13	01:45,837	00:42,621	00:35,727	00:27,489	163,64	11:44:04		PIT	,	00:36,945	,	162,25	11:29:11
14	01:45,906	00:42,689	00:35,851	00:27,366	163,17	11:45:50		06:40,545	•	00:38,210	,	100 = 1	11:35:51
15	01:45,244	00:42,427	00:35,553	00:27,264	163,64	11:47:35		01:48,972		00:36,767	•		11:37:40
16	NULL	00:43,143	00:35,616	00:27,305	164,10	11:49:21		01:47,812		00:36,415			11:39:28
17	01:45,004	•	00:35,366	•		11:51:06		01:46,486		00:35,735			11:41:15
	48 - CAVALIEI	RF Andrea	· · ·	P.Vmax: 20	T. Ideal: 01	·50 810		01:46,404		00:35,825			11:43:01
			0					01:47,452		00:36,367			11:44:49
	Tiempo	Sector 1	Sector 2		V.Max	Hora		01:45,727		00:35,568	•		11:46:34
1	START	•	00:38,399	•		11:12:36		01:45,849			00:27,282		11:48:20
	01:52,781	•	00:37,926	•		11:14:29	_ 19	01:45,168	00:42,553	00:35,205	00:27,410	165,04	11:50:05
	01:52,620	•	00:38,208	•		11:16:22		76 - YURCHEI	NKO,Makar		P.Vmax: 7	T. Ideal: 01	:43,106
	01:50,890	•		00:28,732		11:18:13	٧.	Tiempo	Sector 1	Sector 2	Sector 3	V.Max	Hora
	PIT	•		00:41,674	160,00	11:44:47	1			00:38,284			11:12:26
6	07:02,202	05:52,454	00:39,612	00:30,136		11:51:49		01:48,200		00:36,009		162 71	11:12:20
:	50 - DUPASQI	JIER, Jason		P.Vmax: 1	T. Ideal: 01	:46,149		01:46,173		00:35,668			11:14:14
v	Tiempo	Sector 1	Sector 2	Sector 3	V.Max	Hora		01:44.916		00:35,000			11:17:45
	START		00:38,379		- anya	11:12:40		01:44,434		00:35,276		,	11:17:43
	01:50,989		00:37,691		165.04	11:14:31		01:43,964		00:35,007			11:21:13
	01:53,083			00:28,482		11:14:31		01:44,177		00:35,007	•		11:22:57
	01:49,034	•	00:36,732	•		11:18:13		01:44,177		00:35,199			11:24:41
	01.49,034 PIT		00:36,732					01:45,120		00:36,037			
					100,97	11:20:20 11:28:19		01:45,120			•		11:26:26
	NULL 01:48.070		00:37,097		165.00					00:34,974			11:28:10
	01:48,979	•	00:36,833	•		11:30:08		01:43,499		00:34,897	,	,	11:29:53
	01:48,292		00:36,462			11:31:57		01:43,504		00:34,967			11:31:37
	01:47,813		00:36,569			11:33:44		01:43,631		00:34,892	•		11:33:21
	01:47,874		00:36,790			11:35:32		01:43,764	,	00:35,036	,		11:35:04
	01:46,371		00:35,824			11:37:19		PIT		00:38,439		165,52	11:37:09
	PIT	•	00:42,979	•	165,99	11:39:23		06:43,202		00:36,083			11:43:52
	06:40,889		00:38,553			11:46:04		01:44,379		00:35,190			11:45:37
	01:53,413			00:27,799		11:47:58		01:43,938			00:26,964		11:47:21
	01:46,700	-	-	00:27,639		11:49:44		01:43,749		00:35,221			11:49:04
16	01:46,190	00:42,874	00:35,865	00:27,451	167,44	11:51:31	20	01:43,260	00:41,729	00:34,744	00:26,787	164,10	11:50:48




























Circuito de Albacete

29 - 30 April 2017

FIM CEV REPSOL.Albacete

	81 - VIU, Aleix			P.Vmax: 14	T. Ideal: 01			99 - LOREN		- Intotot	P.Vmax: 2	1 T. Ideal: 01	:45,078
V.	Tiempo	Sector 1	Sector 2	Sector 3	V.Max	Hora	٧.	Tiempo	Sector 1	Sector 2	Sector 3	V.Max	Hora
	START		00:37,305			11:12:45	1			00:38,714			11:12:25
	01:50,003			00:28,054	160,89	11:14:35	2	01:48,824		00:36,276		157,81	11:14:14
3	01:46,939	00:43,068	00:35,944	00:27,927	160,89	11:16:22	3	01:53,151	00:46,584	00:38,061	00:28,506	160,00	11:16:07
4	01:47,793	00:43,969	00:36,041	00:27,783	163,17	11:18:10	4	PIT	00:46,956	00:41,990	00:38,104	158,24	11:18:14
5	01:45,816	00:42,439	00:35,613	00:27,764	160,89	11:19:56	5	04:56,600	03:51,611	00:36,866	00:28,123		11:23:10
6	PIT	00:47,531	00:37,086	00:35,577	151,58	11:21:56	6	01:51,976	00:47,604	00:36,461	00:27,911	159,12	11:25:02
	05:55,101			00:27,693		11:27:51		01:47,317		00:36,252			11:26:50
	01:45,935			00:27,734		11:29:37		01:48,778		00:36,317		,	11:28:39
	01:45,235	-	-	00:27,364		11:31:22		01:46,888		00:35,679			11:30:25
	01:44,296			00:27,117		11:33:07		01:45,742		00:35,461	·		11:32:11
	01:44,050			00:27,032		11:34:51		01:45,133			00:27,205		11:33:56
	PIT			00:34,925	157,761	11:36:48		PIT		00:38,662		158,68	11:35:55
	05:48,501 01:46,900			00:28,116 00:27,667	161 90	11:42:36 11:44:23		08:45,076 01:48,005		00:36,299 00:35,729		157 20	11:44:40 11:46:28
	01:46,424	-	-	00:28,037		11:44:23		01:46,694		00:35,729			11:48:14
	01:45,603		•	00:27,462		11:47:55		01:48,806		00:36,273			11:50:03
	PIT		00:35,212			11:50:20		01:46,860		00:36,010			11:51:50
	82 - NEPA,Stef		00.00,2.2	P.Vmax: 14	T. Ideal: 01		•	00,000	000,200	00.00,0.0	00.2.,002	.00,02	
V	Tiempo	Sector 1	Sector 2		V.Max	Hora							
	START			00:28,848	v .IVIAA	11:12:30							
	01:49,009			00:28,174	162 71	11:12:30							
	01:47,910			00:27,963		11:16:07							
	01:47,306		00:36,071		,	11:17:54							
	01:46,658			00:27,592		11:19:41							
	01:46,246		00:35,823	•		11:21:27							
	01:45,749			00:27,427		11:23:13							
8	01:45,948	00:42,645	00:35,763	00:27,540	162,71	11:24:59							
9	PIT	00:42,486	00:35,959	00:34,008	162,71	11:26:51							
10	07:28,248	06:21,697	00:38,069	00:28,482		11:34:20							
	01:47,103		00:36,056			11:36:07							
	01:45,547		00:35,648			11:37:52							
	01:45,060			00:27,250		11:39:37							
	01:44,525		00:35,261			11:41:22							
	01:45,285			00:27,974		11:43:07							
	01:46,150			00:27,226		11:44:53							
	01:44,406			00:27,030 00:27,674		11:46:38 11:48:24							
	01:46,479 01:44,912			00:27,074		11:50:09							
	88 - IERACI,Bru	•	· · · · · · · · · · · · · · · · · · ·	P.Vmax: 19	T. Ideal: 01								
V	Tiempo	•	Sector 2		V.Max								
	START		00:38,718		Villiax	11:11:58							
	01:48,837		00:36,715	•	160 00	11:13:47							
	01:49,547		00:36,584			11:15:37							
	01:46,881		00:36,106			11:17:24							
	PIT		00:35,876			11:19:16							
	07:11,729		00:39,090		,	11:26:27							
	PIT		00:38,482		160,00	11:28:25							
	08:02,862	,	00:40,332	,	• • • •	11:36:28							
	01:48,197		00:36,588		160,45	11:38:16							
	01:46,543		00:36,177			11:40:03							
11	01:45,902		00:35,885			11:41:49							
	01:45,024		00:35,424			11:43:34							
	01:45,460		00:35,717			11:45:19							
	01:44,029		00:35,034			11:47:03							
	01:43,985			00:26,975		11:48:47							
16	01:47,029	00:44,549	00:35,208	00:27,272	160,89	11:50:34							





























29 - 30 April 2017

Circuito de Albacete

FIM CEV REPSOL.Albacete

Velocidades máximas Qualifying Practice 1 GB Moto3

	Piloto	Nacionalidad/Res.	Marca	Me	jores 5	velocida	ades m <i>á</i>	ix.	Media	Máx.
50	DUPASQUIER,Jason	SWI	KTM	168,9	167,9	167,4	167,4	167,0	167,7	168,9
14	GARCIA,Sergio	SPA	Honda	167,4	167,0	167,0	166,5	166,5	166,9	167,4
11	JONES,Daniel	GBR	KTM	167,0	167,0	167,0	167,0	166,5	166,9	167,0
12	SALAC,Filip	CZE	KTM	167,0	165,5	165,5	165,0	164,6	165,5	167,0
9	KASMAYUDIN,Kasma	MAL	Honda	166,5	166,0	164,6	164,1	164,1	165,0	166,5
21	LOPEZ,Alonso	SPA	Honda	166,5	166,0	166,0	165,5	164,6	165,7	166,5
76	YURCHENKO,Makar	KAZ	KTM	166,0	165,5	164,6	164,6	164,6	165,0	166,0
33	KUNII,Yuki	JPN	Honda	165,5	165,5	165,5	165,5	165,0	165,4	165,5
16	RUIZ,Alex	SPA	Mahindra	165,5	165,0	164,6	164,6	163,6	164,7	165,5
31	MASAKI,Kazuki	JPN	Honda	165,5	165,5	165,0	165,0	165,0	165,2	165,5
20	GARCIA,José J.	SPA	KTM	165,0	164,6	164,6	164,1	164,1	164,5	165,0
67	RIU,Gerard	SPA	Mahindra	165,0	164,1	164,1	164,1	163,6	164,2	165,0
47	POLANCO, Aarón	SPA	Honda	164,1	163,6	163,6	163,6	163,6	163,7	164,1
81	VIU,Aleix	SPA	KTM	163,6	163,2	162,3	162,3	162,3	162,7	163,6
82	NEPA,Stefano	ITA	Honda	163,6	163,2	163,2	163,2	163,2	163,3	163,6
27	CASADEI,Mattia	ITA	Honda	161,8	160,4	160,0	158,7		160,2	161,8
19	FLORIDO,Rufino	SPA	Mahindra	161,8	160,9	160,9	160,9	160,4	161,0	161,8
65	OWENS,Josh	GBR	Kalex	161,8	160,9	160,9	160,4	160,4	160,9	161,8
88	IERACI,Brunopalazzese	ITA	TM Racing	160,9	160,9	160,4	160,4	160,4	160,6	160,9
48	CAVALIERE,Andrea	ITA	Husqvarna	160,4	160,0	160,0	158,7		159,8	160,4
99	LORENTE,Angel	SPA	Mir Racing	160,0	160,0	159,6	159,1	159,1	159,6	160,0
2	SU,Heng	CHN	KTM	160,0	160,0	159,6	159,1	159,1	159,6	160,0
29	LUCHEL,Lyvann	FRA	Mahindra	153,2	152,8	152,8	152,8	152,4	152,8	153,2


























FIM CEV REPSOL.Albacete

CIRCUITO ALBACETE ANALISIS PIT Qualifying Practice 1 GB Moto3

Circuito de Albacete 29 - 30 April 2017

2 SU,He Team Prome	_			29 LU Team Lar
Time IN	Time OUT	GAP	Lap	Time IN
11:26:00,501	11:33:15,360	00:07:14,859	8	11:31:39,43
11:39:11,128	11:41:39,236	00:02:28,108	11	Num. P. 1
Num. P. 2	Total in P	IT: 00:09:42,967		31 MA
	IAYUDIN,Kasma			Team As
	nas Sprinta R.			Time IN
Time IN	Time OUT	GAP	Lap	11:14:29,82
11:25:23,624	11:31:31,634	00:06:08,010	8	11:17:07,99
Num. P. 1	Total in P	IT: 00:06:08,010		11:27:25,60
Team R.Ste	ps Foundation/K			33 KU
Time IN	Time OUT	GAP	Lap	Team Asi
,			6	Time IN
11:45:29,894			17	11:24:31,88
Num. P. 2	Total in P	IT: 00:05:11,655		Num. P. 1
	•			47 PO
		CAD	Lon	
,				Num. P. 1
11:37:57,050		,		48 CA
Num. P. 4				Team JH
14 GARO		<u> </u>		Time IN
	-			Num. P. 1
Time IN	Time OUT	GAP	Lap	
11:28:19,030	11:34:46,225	00:06:27,195	10	50 DU Team Ca
Num. P. 1	Total in P	IT: 00:06:27,195		Time IN
				11:20:20,47
Team MRW	-Mahindra-Aspar			11:39:23,97
Time IN	Time OUT		Lap	Num. P. 2
11:21:14,626			6	65 OV
Num. P. 1	Total in P	IT: 00:04:39,806		Team Pro
				Time IN
Team Mahir	idra Laglisse			11:25:31,15
Time IN	Time OUT	GAP	Lap	Num. P. 1
Time IN 11:26:02,821	11:31:42,622	00:05:39,801	Lap 8	Num. P. 1
Time IN 11:26:02,821 Num. P. 1	11:31:42,622 Total in P	00:05:39,801		
Time IN 11:26:02,821 Num. P. 1 20 GARG	11:31:42,622 Total in P	00:05:39,801		67 RIU Team Ma
Time IN 11:26:02,821 Num. P. 1 20 GARC Team Fau58	11:31:42,622 Total in P CIA,José J. 5 Racing	00:05:39,801 IT: 00:05:39,801	8	67 RIU Team Ma
Time IN 11:26:02,821 Num. P. 1 20 GARC Team Fau55 Time IN	11:31:42,622 Total in P CIA,José J. 5 Racing Time OUT	00:05:39,801 IT: 00:05:39,801	8 Lap	67 RIU Team Ma
Time IN 11:26:02,821 Num. P. 1 20 GARC Team Fau58 Time IN 11:24:44,641	11:31:42,622 Total in P CIA,José J. 5 Racing Time OUT 11:26:47,429	00:05:39,801 IT: 00:05:39,801 GAP 00:02:02,788	8	67 RIU Team Ma Time IN 11:29:11,44: Num. P. 1
Time IN 11:26:02,821 Num. P. 1 20 GARC Team Fau58 Time IN 11:24:44,641 Num. P. 1	11:31:42,622 Total in P CIA,José J. 5 Racing Time OUT 11:26:47,429 Total in P	00:05:39,801 IT: 00:05:39,801 GAP 00:02:02,788	8 Lap	Team Ma Time IN 11:29:11,44 Num. P. 1 76 YU Team Re
Time IN 11:26:02,821 Num. P. 1 20 GARC Team Fau58 Time IN 11:24:44,641 Num. P. 1 21 LOPE	11 JONES, Danie Team R. Steps Foundation/K		Team Ma Time IN 11:29:11,44 Num. P. 1 76 YU Team Re Time IN	
Time IN 11:26:02,821 Num. P. 1 20 GARC Team Fau58 Time IN 11:24:44,641 Num. P. 1 21 LOPE Team Ju.T.E	Total in P CIA,José J. 5 Racing Time OUT 11:26:47,429 Total in P CZ,Alonso Estrella Galici	00:05:39,801 IT: 00:05:39,801 GAP 00:02:02,788 IT: 00:02:02,788	Lap 8	67 RIU Team Ma Time IN 11:29:11,44 Num. P. 1 76 YU Team Re Time IN 11:37:09,56
Time IN 11:26:02,821 Num. P. 1 20 GARC Team Fau58 Time IN 11:24:44,641 Num. P. 1 21 LOPE Team Ju.T.E	Total in P CIA,José J. 5 Racing Time OUT 11:26:47,429 Total in P CZ,Alonso Estrella Galici Time OUT	00:05:39,801 IT: 00:05:39,801 GAP 00:02:02,788 IT: 00:02:02,788	Lap 8	Team Ma Time IN 11:29:11,44 Num. P. 1 76 YU Team Re Time IN

29 LUCH	EL,Lyvann		
Team Larres	port		
Time IN	Time OUT	GAP	Lap
1:31:39,437	11:35:12,651	00:03:33,214	7
Num. P. 1	Total in P	IT: 00:03:33,214	
31 MASA			
Team Asia T			
Time IN	Time OUT	GAP	Lap
1:14:29,821	11:15:08,587	00:00:38,766	2
1:17:07,993	11:18:21,409	00:01:13,416	3
1:27:25,606	11:30:06,736	00:02:41,130	3
Num. P. 3	Total in P	IT: 00:04:33,312	
33 KUNII	,Yuki		
Team Asia T	alent Team		
Time IN	Time OUT	GAP	Lap
1:24:31,884	11:29:32,401	00:05:00,517	8
Num. P. 1	Total in P	IT: 00:05:00,517	
47 POLA	NCO,Aarón		
Team Leopa	rd Junior T.		
Time IN	Time OUT	GAP	Lap
1:21:37,909	11:31:19,571	00:09:41,662	
Num. P. 1		IT: 00:09:41,662	
AR CAVA	LIERE,Andrea	· · · · · · · · · · · · · · · · · · ·	
Team JHKT			
Time IN	Time OUT	GAP	Lap
1:44:47,531	11:49:53,923	00:05:06,392	Lap
Num. P. 1		IT: 00:05:06,392	
		11.00.03.00,382	
	SQUIER, Jason		
•	pert Interwetten	0.7	
Time IN	Time OUT	GAP	Lap
1:20:20,474	11:26:21,956	00:06:01,482	10
1:39:23,978	11:44:13,924	00:04:49,946	12
Num. P. 2	I otal in P	IT: 00:10:51,428	
65 OWEN			
Team Promo			
Time IN	Time OUT	GAP	Lap
1:25:31,154	11:33:13,926	00:07:42,772	3
Num. P. 1	Total in P	IT: 00:07:42,772	
67 RIU,G	erard		
Team Mahin	dra Laglisse		
Time IN	Time OUT	GAP	Lap
1:29:11,444	11:33:56,420	00:04:44,976	10
Num. P. 1		IT: 00:04:44,976	
76 YURC	HENKO,Makar		
	Avintia Ac.		
	Time OUT	GAP	Lap
Time IN	Time OUT	GAF	Lan

	81 VIU,A			
	Team 42Mot	orsport		
Lap	Time IN	Time OUT	GAP	Lap
7	11:21:56,600	11:25:58,850	00:04:02,250	6
	11:36:48,339	11:40:42,261	00:03:53,922	12
	11:50:20,155			17
	Num. P. 3	Total in P	IT: 00:07:56,172	
Lap	82 NEPA	,Stefano		
. 2	Team Leopa	rd Junior Team		
3	Time IN	Time OUT	GAP	Lap
8	11:26:51,854	11:32:28,249	00:05:36,395	9
	Num. P. 1	Total in P	IT: 00:05:36,395	
	88 IERAC	I,Brunopalazzese		
	Team TM R.	Factory Team		
Lap	Time IN	Time OUT	GAP	Lap
8	11:19:16,118	11:24:33,838	00:05:17,720	5
•	11.10.10,110			
<u> </u>	11:28:25,546	11:34:32,482	00:06:06,936	7
	,	11:34:32,482	,	7
	11:28:25,546 Num. P. 2	11:34:32,482	00:06:06,936	7
	11:28:25,546 Num. P. 2 99 LORE	11:34:32,482 Total in P	00:06:06,936	7
Lap 6	11:28:25,546 Num. P. 2 99 LORE	11:34:32,482 Total in P	00:06:06,936	
Lap	11:28:25,546 Num. P. 2 99 LORE Team Cuna	11:34:32,482 Total in P NTE,Angel de Campeones	00:06:06,936 IT: 00:11:24,656	7 Lap 4
Lap	11:28:25,546 Num. P. 2 99 LORE Team Cuna	11:34:32,482 Total in P NTE,Angel de Campeones Time OUT	00:06:06,936 IT: 00:11:24,656 GAP	Lap
Lap	11:28:25,546 Num. P. 2 99 LORE Team Cuna Time IN 11:18:14,396	11:34:32,482 Total in P NTE,Angel de Campeones Time OUT 11:21:19,052 11:42:51,938	00:06:06,936 IT: 00:11:24,656 GAP 00:03:04,656	Lap 4
Lap	11:28:25,546 Num. P. 2 99 LORE Team Cunar Time IN 11:18:14,396 11:35:55,019	11:34:32,482 Total in P NTE,Angel de Campeones Time OUT 11:21:19,052 11:42:51,938	00:06:06,936 IT: 00:11:24,656 GAP 00:03:04,656 00:06:56,919	Lap 4



Num. P. 1



Total in PIT: 00:06:42,001





Total in PIT: 00:04:55,482







