Circuit Ricardo Tormo

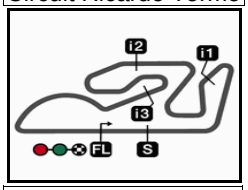

4005 m.

Results and timing service provided by TISSOT

RookiesCup

GRAN PREMIO MOTUL DE LA COMUNITAT VALENCIANA

Qualifying

Classification

		Rider	Nation	Team	Motorcycle	Time	Lap	Total	Gap		Top Speed
1	96	**Daniel HOLGADO**	SPA	Red Bull MotoGP Rookies Cup	KTM	**1'41.565**	8	13			**210.2**
2	37	**Pedro ACOSTA**	SPA	Red Bull MotoGP Rookies Cup	KTM	**1'41.736**	2	8	0.171	0.171	**208.3**
3	38	**David SALVADOR**	SPA	Red Bull MotoGP Rookies Cup	KTM	**1'42.000**	12	15	0.435	0.264	**213.5**
4	33	**Izan GUEVARA**	SPA	Red Bull MotoGP Rookies Cup	KTM	**1'42.089**	11	13	0.524	0.089	**215.5**
5	34	**Mario AJI**	INA	Red Bull MotoGP Rookies Cup	KTM	**1'42.166**	11	14	0.601	0.077	**212.2**
6	11	**Alex ESCRIG**	SPA	Red Bull MotoGP Rookies Cup	KTM	**1'42.255**	11	13	0.690	0.089	**214.8**
7	84	**Zonta VAN DEN GOORBE**	NED	Red Bull MotoGP Rookies Cup	KTM	**1'42.370**	9	14	0.805	0.115	**214.2**
8	24	**Ivan ORTOLÁ**	SPA	Red Bull MotoGP Rookies Cup	KTM	**1'42.469**	12	14	0.904	0.099	**215.5**
9	23	**Alex MILLAN**	SPA	Red Bull MotoGP Rookies Cup	KTM	**1'42.572**	13	14	1.007	0.103	**212.2**
10	64	**David MUÑOZ**	SPA	Red Bull MotoGP Rookies Cup	KTM	**1'42.606**	10	13	1.041	0.034	**209.6**
11	80	**David ALONSO**	COL	Red Bull MotoGP Rookies Cup	KTM	**1'42.607**	10	14	1.042	0.001	**214.2**
12	7	**Daniel MUÑOZ**	SPA	Red Bull MotoGP Rookies Cup	KTM	**1'42.672**	13	14	1.107	0.065	**212.8**
13	19	**Scott OGDEN**	GBR	Red Bull MotoGP Rookies Cup	KTM	**1'42.702**	14	14	1.137	0.030	**211.5**
14	89	**Marcos URIARTE**	SPA	Red Bull MotoGP Rookies Cup	KTM	**1'42.752**	2	4	1.187	0.050	**207.7**
15	95	**Collin VEIJER**	NED	Red Bull MotoGP Rookies Cup	KTM	**1'43.057**	6	10	1.492	0.305	**210.9**
16	5	**Tatchakorn BUASRI**	THA	Red Bull MotoGP Rookies Cup	KTM	**1'43.073**	13	14	1.508	0.016	**213.5**
17	6	**Phillip TONN**	GER	Red Bull MotoGP Rookies Cup	KTM	**1'43.663**	13	14	2.098	0.590	**205.8**
18	13	**Sho NISHIMURA**	JPN	Red Bull MotoGP Rookies Cup	KTM	**1'43.706**	11	13	2.141	0.043	**212.2**
19	88	**Artem MARAEV**	RUS	Red Bull MotoGP Rookies Cup	KTM	**1'44.130**	13	14	2.565	0.424	**206.4**
20	29	**Billy VAN EERDE**	AUS	Red Bull MotoGP Rookies Cup	KTM	**1'47.277**	2	7	5.712	3.147	**211.5**

Practice condition: **Dry**
Air: 21°
Humidity: 60%
Ground: 22°

Fastest Lap:	Lap: 8	**Daniel HOLGADO**	**1'41.565**	141.9 Km/h
Best Race Lap:	2020	**David SALVADOR**	**1'41.685**	141.7 Km/h
All Time Lap Record:	2020	**Daniel HOLGADO**	**1'41.486**	142.0 Km/h

The results are provisional until the end of the limit for protest and appeals.

Time limit for protest expires 30' after publication of the results - ..... Time: .....

DORNA DATA PROCESSING .TIMING SERVICE DORNA DATA PROCESSING TIMING SERVICE DORNA DATA PROCESSING TIMING SERVICE DORNA DATA PROCESSING TIMING SERVICE DORNA DATA PROCESSING TIMING SERVICE DORNA DATA PROCESSING TIMING SERVICE DORNA DATA PROCESSING TIMING SERVICE DORNA DATA PROCCEESSS

Cheste, Friday, November 13, 2020

Circuit Ricardo Tormo

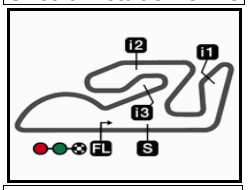

4005 m.

Results and timing service provided by TISSOT

RookiesCup

GRAN PREMIO MOTUL DE LA COMUNITAT VALENCIANA

Qualifying

Top Speed & Average

	Rider	Nation	Motorcycle	Top 5 speeds					Average	Top
24	**Ivan ORTOLÁ**	**SPA**	KTM	215.5	210.9	208.9	208.3	208.3	210.4	**215.5**
33	**Izan GUEVARA**	**SPA**	KTM	215.5	214.2	210.2	209.6	209.6	211.8	**215.5**
11	**Alex ESCRIG**	**SPA**	KTM	214.8	212.2	210.9	210.2	208.3	211.3	**214.8**
80	**David ALONSO**	**COL**	KTM	214.2	212.8	211.5	211.5	211.5	212.3	**214.2**
84	**Zonta VAN DEN GOORBERGH**	**NED**	KTM	214.2	213.5	212.2	210.9	210.2	212.2	**214.2**
5	**Tatchakorn BUASRI**	**THA**	KTM	213.5	211.5	210.9	210.9	210.9	211.5	**213.5**
38	**David SALVADOR**	**SPA**	KTM	213.5	212.2	211.5	211.5	210.9	211.8	**213.5**
7	**Daniel MUÑOZ**	**SPA**	KTM	212.8	211.5	210.9	209.6	209.6	210.9	**212.8**
13	**Sho NISHIMURA**	**JPN**	KTM	212.2	211.5	211.5	210.9	209.6	211.1	**212.2**
23	**Alex MILLAN**	**SPA**	KTM	212.2	209.6	208.3	207.7	207.1	208.7	**212.2**
34	**Mario AJI**	**INA**	KTM	212.2	211.5	210.9	210.2	209.6	210.9	**212.2**
19	**Scott OGDEN**	**GBR**	KTM	211.5	210.2	208.9	208.3	207.7	208.9	**211.5**
29	**Billy VAN EERDE**	**AUS**	KTM	211.5	210.9	207.7	199.3	192.6	204.4	**211.5**
95	**Collin VEIJER**	**NED**	KTM	210.9	210.9	210.2	208.9	207.7	209.7	**210.9**
96	**Daniel HOLGADO**	**SPA**	KTM	210.2	209.6	209.6	208.9	208.3	209.3	**210.2**
64	**David MUÑOZ**	**SPA**	KTM	209.6	208.3	208.3	207.7	206.4	207.3	**209.6**
37	**Pedro ACOSTA**	**SPA**	KTM	208.3	207.1	205.8	205.8	205.2	206.2	**208.3**
89	**Marcos URIARTE**	**SPA**	KTM	207.7	206.4	205.8			206.6	**207.7**
88	**Artem MARAEV**	**RUS**	KTM	206.4	205.8	204.6	204.6	204.6	205.2	**206.4**
6	**Phillip TONN**	**GER**	KTM	205.8	205.2	205.2	204.6	204.0	205.0	**205.8**

DORNA DATA PROCESSING ,TIMING SERVICE DORNA DATA PROCESSING TIMING SERVICE DORNA DATA PROCESSING TIMING SERVICE DORNA DATA PROCESSING TIMING SERVICE DORNA DATA PROCESSING TIMING SERVICE DORNA DATA PROCESSING TIMING SERVICE DORNA DATA PROCESSING TIMING SERVICE DORNA DATA PROCCEESSS

Cheste, Friday, November 13, 2020

Circuit Ricardo Tormo

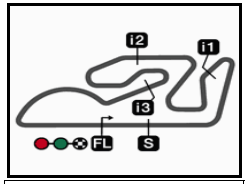

4005 m.

Results and timing service provided by TISSOT

RookiesCup

GRAN PREMIO MOTUL DE LA COMUNITAT VALENCIANA

Qualifying

Best Partial Times

IT *Ideal Lap Time, sum of the best partial times* ***BT*** *Best Lap Time*

	T1		T2		T3		T4	
Pos	Rider	Time	Rider	Time	Rider	Time	Rider	Time
1	P.ACOSTA	23.584	D.HOLGADO	26.624	P.ACOSTA	23.221	D.HOLGADO	27.921
2	I.GUEVARA	23.611	D.SALVADOR	26.742	D.HOLGADO	23.253	D.SALVADOR	27.973
3	A.ESCRIG	23.613	M.URIARTE	26.754	A.ESCRIG	23.353	A.ESCRIG	28.021
4	D.HOLGADO	23.685	Z.VAN DEN GOO	26.757	M.AJI	23.386	I.GUEVARA	28.041
5	D.SALVADOR	23.693	P.ACOSTA	26.761	I.GUEVARA	23.402	P.ACOSTA	28.050
6	Z.VAN DEN GOO	23.716	A.ESCRIG	26.781	M.URIARTE	23.414	M.AJI	28.055
7	D.ALONSO	23.747	I.GUEVARA	26.817	D.SALVADOR	23.422	C.VEIJER	28.063
8	M.URIARTE	23.768	M.AJI	26.823	D.MUÑOZ	23.464	I.ORTOLÁ	28.112
9	C.VEIJER	23.796	S.OGDEN	26.886	A.MILLAN	23.477	Z.VAN DEN GOO	28.116
10	M.AJI	23.818	I.ORTOLÁ	26.898	D.ALONSO	23.490	D.MUÑOZ	28.135
11	S.OGDEN	23.819	D.MUÑOZ	26.899	C.VEIJER	23.492	D.MUÑOZ	28.137
12	T.BUASRI	23.834	D.MUÑOZ	26.900	I.ORTOLÁ	23.500	A.MILLAN	28.217
13	A.MILLAN	23.857	D.ALONSO	26.935	Z.VAN DEN GOO	23.531	M.URIARTE	28.228
14	I.ORTOLÁ	23.866	A.MILLAN	26.942	D.MUÑOZ	23.532	D.ALONSO	28.305
15	S.NISHIMURA	23.884	C.VEIJER	27.067	T.BUASRI	23.570	S.OGDEN	28.316
16	D.MUÑOZ	23.966	T.BUASRI	27.082	S.OGDEN	23.587	T.BUASRI	28.447
17	B.VAN EERDE	24.059	P.TONN	27.180	A.MARAEV	23.627	S.NISHIMURA	28.512
18	D.MUÑOZ	24.082	A.MARAEV	27.217	P.TONN	23.679	P.TONN	28.558
19	P.TONN	24.157	S.NISHIMURA	27.282	B.VAN EERDE	23.698	B.VAN EERDE	28.617
20	A.MARAEV	24.243	B.VAN EERDE	27.306	S.NISHIMURA	23.794	A.MARAEV	28.656

Pos	Rider	IT	BT	
1	D.HOLGADO	1'41.483	1'41.565	(1)
2	P.ACOSTA	1'41.616	1'41.736	(2)
3	A.ESCRIG	1'41.768	1'42.255	(6)
4	D.SALVADOR	1'41.830	1'42.000	(3)
5	I.GUEVARA	1'41.871	1'42.089	(4)
6	M.AJI	1'42.082	1'42.166	(5)
7	Z.VAN DEN G	1'42.120	1'42.370	(7)
8	M.URIARTE	1'42.164	1'42.752	(14)
9	I.ORTOLÁ	1'42.376	1'42.469	(8)
10	C.VEIJER	1'42.418	1'43.057	(15)
11	D.ALONSO	1'42.477	1'42.607	(11)
12	A.MILLAN	1'42.493	1'42.572	(9)
13	D.MUÑOZ	1'42.533	1'42.672	(12)
14	D.MUÑOZ	1'42.582	1'42.606	(10)
15	S.OGDEN	1'42.608	1'42.702	(13)
16	T.BUASRI	1'42.933	1'43.073	(16)
17	S.NISHIMURA	1'43.472	1'43.706	(18)
18	P.TONN	1'43.574	1'43.663	(17)
19	B.VAN EERDE	1'43.680	1'47.277	(20)
20	A.MARAEV	1'43.743	1'44.130	(19)

DORNA DATA PROCESSING .TIMING SERVICE DORNA DATA PROCESSING TIMING SERVICE DORNA DATA PROCESSING TIMING SERVICE DORNA DATA PROCESSING TIMING SERVICE DORNA DATA PROCESSING TIMING SERVICE DORNA DATA PROCESSING TIMING SERVICE DORNA DATA PROCESSING TIMING SERVICE DORNA DATA PROCCEESSS

Circuit Ricardo Tormo

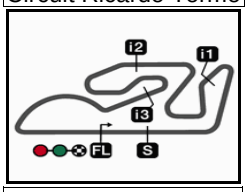

4005 m.

Results and timing service provided by TISSOT

RookiesCup

GRAN PREMIO MOTUL DE LA COMUNITAT VALENCIANA

Qualifying

Fastest Laps Sequence

Practice Time	Rider	Nation	Motorcycle	Time	Km/h	Rider's Lap
4'11.609	88 **Artem MARAEV**	RUS	KTM	**1'45.636**	136.4	2
4'28.462	37 **Pedro ACOSTA**	SPA	KTM	**1'41.736**	141.7	2
20'59.624	96 **Daniel HOLGADO**	SPA	KTM	**1'41.711**	141.7	7
22'41.189	96 **Daniel HOLGADO**	SPA	KTM	**1'41.565**	141.9	8

DORNA DATA PROCESSING _TIMING SERVICE DORNA DATA PROCESSING TIMING SERVICE DORNA DATA PROCESSING TIMING SERVICE DORNA DATA PROCESSING TIMING SERVICE DORNA DATA PROCESSING TIMING SERVICE DORNA DATA PROCESSING TIMING SERVICE DORNA DATA PROCESSING TIMING SERVICE DORNA DATA PROCESSING TIMING SERVICE DORNA DATA PROCCEESSS

Cheste, Friday, November 13, 2020

Circuit Ricardo Tormo

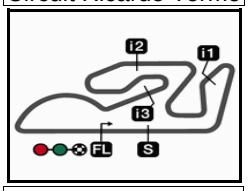

4005 m.

Results and timing service provided by TISSOT

RookiesCup

GRAN PREMIO MOTUL DE LA COMUNITAT VALENCIANA

Qualifying

Chronological Analysis of Performances

** Lap / Sector time cancelled* — ***T1*** *Time from finish line to 1st intermediate* — ***T3*** *Time from 2nd intermed. to 3rd intermed.*

P *Crossing the finish line in pit lane* — ***T2*** *Time from 1st intermed. to 2nd intermed.* — ***T4*** *Time from 3rd intermediate to finish line*

1st 96 Daniel HOLGADO — Red Bull MotoGP Roo SPA

Runs=3 Total laps=13 Full laps=5

Lap	Lap Time		T1	T2	T3	T4	Speed
1	3'10.741	*	22.662	28.014	33.359	33.297*	
2	**1'42.580**		23.857	27.042	23.361	28.320	207.7
3	1'48.089	*	23.796	26.758	26.152	31.383*	207.1
4	1'51.547	P	23.785	26.791*	25.656*	35.315	208.9
5	9'02.123		37.172	30.128	42.076	38.234	
6	1'42.833	*	23.884	26.981*	23.718	28.250*	209.6
7	**1'41.711**		23.743	26.731	23.316	27.921	208.3
8	**1'41.565**		23.685	26.624	23.253	28.003	209.6
9	**1'41.684**		23.723	26.688	23.343	27.930	207.1
10	1'53.647	*	29.54*	27.834	25.038	31.229*	207.7
11	**1'41.984**		23.707	26.739	23.415	28.123	210.2
12	1'54.670	P	25.67*	28.484	25.379	35.133	207.1
13	2'16.386	*	21.802	27.439	23.930	29.441*	

2nd 37 Pedro ACOSTA — Red Bull MotoGP Roo SPA

Runs=2 Total laps=9 Full laps=5

Lap	Lap Time		T1	T2	T3	T4	Speed
1	2'46.726	*	28.499	33.521	40.951	30.390*	
2	**1'41.736**		23.704	26.761	23.221	28.050	208.3
	unfinished		23.584				207.1
3	1'49.058	*	24.484	29.824*	25.164	29.586*	
4	1'44.110	*	24.248	27.596*	23.762	28.504*	205.2
5	**1'48.752**		25.124	30.242	24.787	28.599	205.8
6	**1'44.492**		24.005	27.587	23.980	28.920	205.2
7	**1'44.063**		24.310	27.473	23.649	28.631	204.6
8	1'44.278	*	23.939	28.010*	23.850	28.479	205.8

3rd 38 David SALVADOR — Red Bull MotoGP Roo SPA

Runs=2 Total laps=15 Full laps=8

Lap	Lap Time		T1	T2	T3	T4	Speed
1	3'03.068	*	29.444	29.700	34.854	33.804*	
2	**1'42.193**		23.863	26.742	23.448	28.140	209.6
3	1'44.520	*	23.951	27.782*	24.484	28.303	210.9
4	1'42.260	*	23.693	26.893	23.430*	28.244*	213.5
5	1'57.772	P	28.00*	28.903*	24.745*	36.120	170.1
6	7'07.605		41.824	38.532	49.042	31.805	
7	**1'50.934**		24.221	28.789	25.903	32.021	209.6
8	**1'42.829**		23.957	26.899	23.793	28.180	212.2
9	**1'42.719**		23.899	26.968	23.617	28.235	211.5
10	1'52.204	*	24.149	28.642	27.428	31.985*	205.2
11	**1'42.125**		23.775	26.885	23.422	28.043	211.5
12	**1'42.000**		23.821	26.783	23.423	27.973	209.6
13	1'44.790	*	24.100	27.260	25.022	28.408*	209.6
14	**1'42.899**		23.867	26.763	23.515	28.754	207.7
15	**1'43.426**		24.030	27.016	23.641	28.739	210.9

4th 33 Izan GUEVARA — Red Bull MotoGP Roo SPA

Runs=3 Total laps=13 Full laps=5

Lap	Lap Time		T1	T2	T3	T4	Speed
1	3'03.573		36.107	35.115	37.605	34.904	
2	**1'42.634**		23.938	27.010	23.474	28.212	210.2
3	1'42.108	*	23.611	26.802*	23.448	28.247	215.5
4	1'52.620	P	26.02*	27.862	24.045*	34.690	209.6
5	9'14.620		39.452	41.963	43.818	40.289	
6	**1'44.057**		24.511	27.454	23.698	28.394	208.9
7	**1'42.577**		23.868	26.859	23.562	28.288	208.9
8	1'43.187	*	23.97*	27.122	23.524	28.563	207.7
9	**1'42.833**		23.876	26.973	23.477	28.507	207.1
10	1'48.789	*	23.883	27.109	27.028	30.769*	207.7
11	**1'42.089**		23.829	26.817	23.402	28.041	214.2
12	1'54.681	P	26.471	27.941	24.820	35.449	209.6
13	2'16.056		22.382	27.922	30.554	29.077	

5th 34 Mario AJI — Red Bull MotoGP Roo INA

Runs=2 Total laps=14 Full laps=10

Lap	Lap Time		T1	T2	T3	T4	Speed
1	2'47.063		29.043	33.544	41.058	30.417	
2	**1'48.649**		24.084	27.239	27.943	29.383	207.1
3	**1'53.883**		24.103	27.064	29.390	33.326	207.1
4	1'48.809	P	23.997	26.852	23.729*	34.231	210.2
5	8'59.383		39.642	38.973	48.830	31.477	
6	**1'51.070**		24.108	29.038	26.473	31.451	206.4
7	**1'42.702**		23.944	27.048	23.386	28.324	212.2
8	**1'46.711**		23.861	26.995	23.739	32.116	207.7
9	**1'47.482**		23.987	27.106	25.937	30.452	207.1
10	**1'42.758**		23.957	26.963	23.636	28.202	208.3
11	**1'42.166**		23.818	26.823	23.470	28.055	209.6
12	**1'43.503**		24.095	26.946	23.819	28.643	210.9
13	1'43.852	*	23.94*	27.417	23.848	28.639	205.8
14	**1'43.302**		24.096	26.920	23.748	28.538	211.5

6th 11 Alex ESCRIG — Red Bull MotoGP Roo SPA

Runs=3 Total laps=13 Full laps=4

Lap	Lap Time		T1	T2	T3	T4	Speed
1	2'46.459		28.260	33.684	38.602	34.298	
2	1'43.471	*	24.281	26.946	23.766	28.478*	204.6
3	**1'42.880**		23.809	26.991	23.653	28.427	205.8
4	2'08.287	P	26.06*	30.748*	38.036*	33.438	204.6
5	8'56.111		42.152	33.277	32.199	31.818	
6	1'53.197	*	26.12*	31.119	24.989	30.965	203.4
7	**1'42.870**		24.024	27.033	23.565	28.248	208.3
8	**1'48.348**		25.068	29.404	25.284	28.592	212.2
9	1'42.016	*	23.613	26.781	23.469	28.153*	214.8
10	1'52.761	*	25.45*	30.694	25.534	31.079	210.9
11	**1'42.255**		24.057	26.824	23.353	28.021	207.1

Fastest Lap: Daniel HOLGADO — Red Bull MotoGP Roo SPA — **1'41.565** — 23.685 — 26.624 — 23.253 — 28.003

DORNA DATA PROCESSING TIMING SERVICE DORNA DATA PROCESSING TIMING SERVICE DORNA DATA PROCESSING TIMING SERVICE DORNA DATA PROCESSING TIMING SERVICE DORNA DATA PROCESSING TIMING SERVICE DORNA DATA PROCESSING TIMING SERVICE DORNA DATA PROCESSING TIMING SERVICE DORNA DATA PROCCEESSS

Cheste, Friday, November 13, 2020

Lap	Lap Time		T1	T2	T3	T4	Speed
12	1'54.796	P	25.345	28.702	25.480	35.269	210.2
13	2'15.531		25.253	27.709	23.909	28.640	

7th 84 Zonta VAN DEN GO — Red Bull MotoGP Roo NED

Runs=3 Total laps=14 Full laps=7

Lap	Lap Time		T1	T2	T3	T4	Speed
1	3'05.796	P	23.040	31.641	35.614	35.676	
2	2'06.575	*	22.319	27.693*	24.485	29.840	
3	**1'42.937**		23.782	27.167	23.685	28.303	204.6
4	1'51.098	P	23.838	30.042*	24.631*	32.587	205.8
5	8'44.459		39.367	30.015	43.034	35.747	
6	**1'44.947**		24.988	27.418	23.966	28.575	201.6
7	1'43.238	*	23.764	27.283*	23.783	28.408	210.9
8	**1'42.473**		23.763	26.995	23.599	28.116	213.5
9	**1'42.370**		23.815	26.757	23.563	28.235	210.2
10	**1'45.514**		23.716	27.050	26.376	28.372	212.2
11	1'42.846	*	23.802	27.048	23.599	28.397*	214.2
12	1'47.255	*	23.861	28.206*	26.630	28.558	207.7
13	**1'42.718**		23.818	26.977	23.539	28.384	208.9
14	**1'42.861**		23.772	27.227	23.531	28.331	208.9

8th 24 Ivan ORTOLÁ — Red Bull MotoGP Roo SPA

Runs=2 Total laps=14 Full laps=10

Lap	Lap Time		T1	T2	T3	T4	Speed
1	3'02.715		38.216	36.222	36.486	34.531	
2	**1'43.379**		24.356	27.106	23.705	28.212	206.4
3	1'42.454	*	23.902	26.891*	23.549	28.112	210.9
4	1'50.524	P	23.890	27.124	25.644*	33.866	215.5
5	9'01.092		37.712	34.646	45.642	29.525	
6	**1'47.577**		24.009	29.596	24.377	29.595	208.3
7	**1'43.143**		23.947	27.047	23.834	28.315	208.3
8	**1'44.285**		23.926	27.419	23.813	29.127	205.8
9	**1'45.532**		24.059	27.931	24.532	29.010	208.9
10	**1'43.127**		24.024	27.112	23.566	28.425	205.8
11	**1'42.741**		23.946	26.984	23.601	28.210	204.0
12	**1'42.469**		23.866	26.898	23.500	28.205	204.6
13	**1'43.474**		23.893	27.309	23.797	28.475	205.2
14	**1'42.826**		23.982	26.983	23.552	28.309	205.2

9th 23 Alex MILLAN — Red Bull MotoGP Roo SPA

Runs=2 Total laps=14 Full laps=10

Lap	Lap Time		T1	T2	T3	T4	Speed
1	2'47.470		28.824	33.542	41.394	30.321	
2	**1'43.890**		24.253	27.332	23.851	28.454	206.4
3	**1'43.313**		23.923	27.295	23.656	28.439	205.2
4	2'06.617	P	29.181*	36.477*	25.041*	35.919	203.4
5	8'56.814		41.477	39.415	49.274	31.049	
6	**1'50.825**		24.461	28.369	26.493	31.502	207.1
7	**1'44.032**		24.308	27.491	23.802	28.431	209.6
8	**1'43.525**		23.967	27.105	23.594	28.859	207.1
9	1'49.611	*	23.910	27.046	26.931	31.724*	205.8
10	**1'43.125**		24.069	27.126	23.558	28.372	205.8
11	**1'43.194**		24.124	27.244	23.564	28.262	207.7
12	**1'45.960**		23.892	27.964	25.545	28.559	204.0
13	**1'42.572**		23.857	26.942	23.556	28.217	208.3
14	**1'43.038**		23.891	27.086	23.477	28.584	212.2

10th 64 David MUÑOZ — Red Bull MotoGP Roo SPA

Runs=3 Total laps=13 Full laps=7

Lap	Lap Time		T1	T2	T3	T4	Speed
1	3'00.838		30.140	32.538	35.498	30.804	
2	**1'43.889**		24.262	27.390	23.726	28.511	209.6
3	1'43.559	*	24.187	27.376*	23.658	28.338	206.4
4	1'54.185	P	26.193	27.412	24.053*	36.527	208.3
5	8'08.843		29.879	28.957	24.833	29.111	
6	**1'42.834**		24.180	26.934	23.488	28.232	208.3
7	**1'43.417**		24.185	27.307	23.711	28.214	206.4
8	**1'42.720**		24.118	26.907	23.553	28.142	206.4
9	**1'44.833**		24.082	28.750	23.756	28.245	206.4
10	**1'42.606**		24.106	26.899	23.464	28.137	206.4
11	1'50.627	P	26.200	28.656	24.303	31.468	205.8
12	3'49.670		32.847	29.031	25.235	31.276	
13	**1'42.907**		24.154	26.997	23.541	28.215	207.7

11th 80 David ALONSO — Red Bull MotoGP Roo COL

Runs=3 Total laps=14 Full laps=3

Lap	Lap Time		T1	T2	T3	T4	Speed
1	3'06.401	P	24.281	30.045	35.577	36.403	
2	2'06.507		22.386	27.549	24.413	30.196	
3	1'42.936	*	23.831*	27.067	23.603	28.428	209.6
4	1'51.246	P	23.754	30.216*	25.475*	31.801	210.9
5	8'44.287		39.287	29.783	42.612	36.201	
6	1'44.119	*	24.201*	27.544	23.871	28.498	209.6
7	1'43.435	*	24.001*	27.244*	23.710	28.478	208.9
8	1'43.519	*	24.551*	27.098	23.561	28.306*	208.9
9	**1'42.739**		23.775	26.937	23.537	28.490	212.8
10	**1'42.607**		23.763	26.935	23.604	28.305	214.2
11	1'42.542	*	23.747	26.955*	23.490	28.350	210.9
12	**1'47.398**		24.936	29.545	24.429	28.488	211.5
13	1'42.878	*	23.817	27.070	23.677	28.314*	211.5
14	1'42.622	*	23.763	26.959	23.548	28.352*	211.5

12th 7 Daniel MUÑOZ — Red Bull MotoGP Roo SPA

Runs=3 Total laps=14 Full laps=6

Lap	Lap Time		T1	T2	T3	T4	Speed
1	2'31.458	P	24.314	28.885	24.237	38.403	
2	2'03.799	*	22.161	27.581*	23.865	28.619	
3	1'53.778	*	24.091*	27.674*	28.676	33.338	210.9
4	1'47.481	P	24.090	27.179	24.123*	32.089	212.8
5	8'59.605		40.266	34.803	43.040	29.244	
6	1'50.989	*	26.121*	31.056	24.604	29.205	209.6
7	**1'43.934**		24.284	27.195	23.849	28.606	205.8
8	1'43.722	*	24.165	27.078	23.924	28.555*	211.5
9	1'48.502	*	24.231*	27.774*	25.045	31.453*	208.3
10	**1'43.289**		24.206	27.074	23.639	28.370	208.9
11	**1'43.059**		24.098	27.091	23.646	28.224	208.3
12	**1'42.759**		24.086	26.969	23.569	28.135	209.6
13	**1'42.672**		23.975	26.900	23.532	28.265	207.7
14	**1'42.986**		23.966	26.970	23.664	28.386	207.1

13th 19 Scott OGDEN — Red Bull MotoGP Roo GBR

Runs=2 Total laps=14 Full laps=10

Lap	Lap Time		T1	T2	T3	T4	Speed
1	3'00.751		34.330	34.464	34.105	35.930	
2	**1'45.713**		24.825	28.024	24.053	28.811	202.8
3	1'43.933	*	24.108	27.533*	23.747	28.545	208.9
4	1'49.963	P	23.962	27.116	23.982*	34.903	207.7
5	8'58.300		37.037	37.615	49.229	30.842	
6	**1'49.508**		24.741	28.940	25.200	30.627	207.1

Fastest Lap: Daniel HOLGADO Red Bull MotoGP Roo SPA **1'41.565** 23.685 26.624 23.253 28.003

DORNA DATA PROCESSING -TIMING SERVICE DORNA DATA PROCESSING TIMING SERVICE DORNA DATA PROCESSING TIMING SERVICE DORNA DATA PROCESSING TIMING SERVICE DORNA DATA PROCESSING TIMING SERVICE DORNA DATA PROCESSING TIMING SERVICE DORNA DATA PROCESSING TIMING SERVICE DORNA DATA PROCCEESSS

Lap	Lap Time		T1	T2	T3	T4	Speed
7	**1'43.986**		24.338	27.624	23.587	28.437	207.7
8	**1'44.818**		24.175	27.380	24.183	29.080	207.1
9	**1'44.571**		24.112	26.976	24.054	29.429	208.3
10	**1'43.263**		24.132	27.046	23.729	28.356	205.8
11	**1'48.854**		24.131	27.616	28.342	28.765	207.1
12	**1'44.325**		24.045	27.050	24.743	28.487	207.7
13	**1'42.842**		23.819	27.049	23.590	28.384	210.2
14	**1'42.702**		23.898	26.886	23.602	28.316	211.5

14th 89 Marcos URIARTE — Red Bull MotoGP Roo SPA

Runs=1 Total laps=5 Full laps=4

Lap	Lap Time		T1	T2	T3	T4	Speed
1	3'10.688		26.661	32.628	34.807	32.737	
2	**1'42.752**		24.017	27.093	23.414	28.228	206.4
3	**1'46.985**		23.873	26.754	26.167	30.191	207.7
	unfinished		23.768	26.969	26.799		205.8
4	**2'34.911**		43.437	31.367	42.113	37.994	

15th 95 Collin VEIJER — Red Bull MotoGP Roo NED

Runs=3 Total laps=10 Full laps=4

Lap	Lap Time		T1	T2	T3	T4	Speed
1	3'01.301		34.615	33.603	43.623	31.746	
2	**1'43.707**		24.030	27.387	23.768	28.522	210.9
3	1'43.425	*	23.796	27.436*	24.041	28.152	210.9
4	1'53.923	P	24.160	27.101	27.030*	35.632	208.9
5	8'08.801		32.187	28.909	24.841	28.816	
6	**1'43.057**		24.435	27.067	23.492	28.063	203.4
7	3'40.608	P	23.901			32.239	210.2
8	6'07.528		25.168	28.057	23.783	28.425	
9	**1'48.857**		24.169	27.290	24.665	32.733	207.7
10	**1'43.353**		24.125	27.233	23.564	28.431	205.2

16th 5 Tatchakorn BUASRI — Red Bull MotoGP Roo THA

Runs=2 Total laps=14 Full laps=10

Lap	Lap Time		T1	T2	T3	T4	Speed
1	3'04.301		36.347	36.778	38.726	36.683	
2	1'49.682	*	24.288	28.379*	24.563	32.452	210.9
3	**1'44.265**		23.953	27.379	23.939	28.994	210.9
4	1'56.419	P	24.543	28.416*	27.786*	35.674	205.2
5	8'45.781		38.706	41.278	51.039	30.435	
6	**1'48.872**		24.152	28.022	25.980	30.718	210.2
7	**1'44.452**		24.072	27.540	23.865	28.975	211.5
8	**1'43.428**		23.957	27.351	23.650	28.470	210.9
9	**1'47.545**		24.043	27.082	24.192	32.228	213.5
10	**1'44.751**		24.429	27.361	24.149	28.812	209.6
11	**1'43.394**		24.043	27.145	23.686	28.520	209.6
12	**1'43.376**		23.834	27.306	23.789	28.447	210.2
13	**1'43.073**		23.880	27.173	23.570	28.450	208.3
14	**1'46.787**		26.050	28.329	23.733	28.675	207.7

17th 6 Phillip TONN — Red Bull MotoGP Roo GER

Runs=4 Total laps=14 Full laps=7

Lap	Lap Time		T1	T2	T3	T4	Speed
1	2'31.063		31.540	35.720	31.617	34.440	
2	1'54.286	P	26.383	29.180	24.737	33.986	201.0
3	2'06.482	*	23.699	27.770*	24.027	28.865	
4	1'52.359	P	24.405	27.569	25.224*	35.161	205.2
5	8'07.921		28.715	32.105	33.016	29.506	
6	**1'44.898**		24.561	27.525	23.909	28.903	204.0
7	**1'52.129**		24.598	27.917	29.648	29.966	202.8
8	**1'44.969**		24.559	27.550	23.985	28.875	202.2
9	1'51.929	P	24.442	27.865	24.178	35.444	202.2
10	2'17.786		26.501	28.233	24.416	29.347	
11	**1'44.198**		24.299	27.377	23.824	28.698	202.2
12	**1'44.315**		24.251	27.404	23.813	28.847	205.2
13	**1'43.663**		24.157	27.269	23.679	28.558	204.6
14	**1'43.838**		24.201	27.180	23.701	28.756	205.8

18th 13 Sho NISHIMURA — Red Bull MotoGP Roo JPN

Runs=3 Total laps=13 Full laps=4

Lap	Lap Time		T1	T2	T3	T4	Speed
1	3'04.006		34.640	36.073	37.714	35.063	
2	**1'50.250**		24.421	28.234	24.310	33.285	211.5
3	1'47.381	*	24.110	27.608	24.133	31.530*	211.5
4	1'53.649	P	23.884	27.277*	26.673*	35.815	212.2
5	8'56.760		40.533	34.798	49.070	38.229	
6	1'46.595	*	24.576	28.577*	24.626	28.816*	208.9
7	1'44.168	*	24.036	27.457	24.092	28.583*	208.9
8	**1'43.784**		23.958	27.382	23.842	28.602	209.6
9	**1'43.781**		24.032	27.399	23.797	28.553	208.3
10	1'46.468	*	24.062	27.400	24.151	30.855*	208.3
11	**1'43.706**		24.118	27.282	23.794	28.512	210.9
12	1'54.376	P	24.960	28.351	25.178	35.887	207.7
13	2'09.689	*	22.479	27.710	24.213	29.746*	

19th 88 Artem MARAEV — Red Bull MotoGP Roo RUS

Runs=3 Total laps=14 Full laps=8

Lap	Lap Time		T1	T2	T3	T4	Speed
1	2'25.973		29.748	29.611	24.557	32.119	
2	**1'45.636**		24.527	27.799	24.084	29.226	202.8
3	**1'45.057**		24.652	27.619	23.962	28.824	202.8
4	1'53.404	P	24.359	27.414	23.983	37.648	203.4
5	8'48.926		33.558	29.143	27.960	29.248	
6	**1'44.923**		24.451	27.773	23.909	28.790	203.4
7	1'47.204	*	24.509	28.772*	24.867	29.056	204.6
8	**1'45.145**		24.708	27.660	23.935	28.842	204.0
9	1'50.519	P	24.243	27.571	23.901	34.804	204.6
10	2'17.597		26.336	29.770	26.721	31.564	
11	**1'44.868**		24.396	27.469	24.008	28.995	206.4
12	**1'44.315**		24.553	27.426	23.656	28.680	204.6
13	**1'44.130**		24.299	27.548	23.627	28.656	203.4
14	**1'44.439**		24.739	27.217	23.736	28.747	205.8

20th 29 Billy VAN EERDE — Red Bull MotoGP Roo AUS

Runs=1 Total laps=7 Full laps=1

Lap	Lap Time		T1	T2	T3	T4	Speed
1	2'47.767						
2	**1'47.277**						211.5
3	1'58.659	P			24.959	38.915	199.3
4	10'42.088		33.462	30.345	44.152	50.371	
5	1'52.925	*	25.65*	28.963	25.430	32.879	192.6
6	1'44.314	*	24.386	27.475*	23.836	28.617	210.9
7	**1'43.634**		24.059	27.306	23.698	28.571	207.7

Fastest Lap: Daniel HOLGADO Red Bull MotoGP Roo SPA **1'41.565** 23.685 26.624 23.253 28.003

DORNA DATA PROCESSING -TIMING SERVICE DORNA DATA PROCESSING TIMING SERVICE DORNA DATA PROCESSING TIMING SERVICE DORNA DATA PROCESSING TIMING SERVICE DORNA DATA PROCESSING TIMING SERVICE DORNA DATA PROCESSING TIMING SERVICE DORNA DATA PROCESSING TIMING SERVICE DORNA DATA PROCCEESSS

Circuit Ricardo Tormo

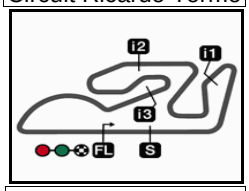

4005 m.

Results and timing service provided by TISSOT

Revised

RookiesCup

GRAN PREMIO MOTUL DE LA COMUNITAT VALENCIANA

Official Starting Grid

Race : 15 laps = 60.075 km

1	**3** 1'42.000 **38 David SALVADOR** KTM	**2** 1'41.736 **37 Pedro ACOSTA** KTM	**1** 1'41.565 **96 Daniel HOLGADO** KTM
2	**6** 1'42.255 **11 Alex ESCRIG** KTM	**5** 1'42.166 **34 Mario AJI** KTM	**4** 1'42.089 **33 Izan GUEVARA** KTM
3	**9** 1'42.572 **23 Alex MILLAN** KTM	**8** 1'42.469 **24 Ivan ORTOLÁ** KTM	**7** 1'42.370 **84 Zonta VAN DEN GOORBERGH** KTM
4	**12** 1'42.672 **7 Daniel MUÑOZ** KTM	**11** 1'42.607 **80 David ALONSO** KTM	**10** 1'42.606 **64 David MUÑOZ** KTM
5	**15** 1'43.057 **95 Collin VEIJER** KTM	**14** 1'42.752 **89 Marcos URIARTE** KTM	**13** 1'42.702 **19 Scott OGDEN** KTM
6	**18** 1'43.706 **13 Sho NISHIMURA** KTM	**17** 1'43.663 **6 Phillip TONN** KTM	**16** 1'43.073 **5 Tatchakorn BUASRI** KTM
7		**20** 1'47.277 **29 Billy VAN EERDE** KTM	**19** 1'44.130 **88 Artem MARAEV** KTM

FIM MotoGP Stewards long lap penalty for rider #38

The results are provisional until the end of the limit for protest and appeals and until the ratification of the Event Management Committee.

Time limit for protest expires 60' at the latest after publication of the results - . ..... Time: .....

DORNA DATA PROCESSING TIMING SERVICE DORNA DATA PROCESSING TIMING SERVICE DORNA DATA PROCESSING TIMING SERVICE DORNA DATA PROCESSING TIMING SERVICE DORNA DATA PROCESSING TIMING SERVICE DORNA DATA PROCESSING TIMING SERVICE DORNA DATA PROCESSING TIMING SERVICE DORNA DATA PROCCEESSS

Cheste, Friday, November 13, 2020