Circuit Ricardo Tormo

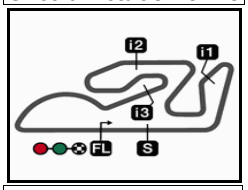

4005 m.

Results and timing service provided by TISSOT

RookiesCup

GRAN PREMIO MOTUL DE LA COMUNITAT VALENCIANA

Race Nr. 1

Classification after 15 laps = 60.075 km

Pos			Rider	Nation	Team	Motorcycle	Total Time	Km/h	Gap
1	25	64	**David MUÑOZ**	SPA	Red Bull MotoGP Rookies Cup	KTM	**25'52.088**	139.3	
2	20	24	**Ivan ORTOLÁ**	SPA	Red Bull MotoGP Rookies Cup	KTM	**25'52.128**	139.3	0.040
3	16	38	**David SALVADOR**	SPA	Red Bull MotoGP Rookies Cup	KTM	**25'52.196**	139.3	0.108
4	13	89	**Marcos URIARTE**	SPA	Red Bull MotoGP Rookies Cup	KTM	**25'52.199**	139.3	0.111
5	11	34	**Mario AJI**	INA	Red Bull MotoGP Rookies Cup	KTM	**25'52.773**	139.2	0.685
6	10	95	**Collin VEIJER**	NED	Red Bull MotoGP Rookies Cup	KTM	**25'52.803**	139.2	0.715
7	9	11	**Alex ESCRIG**	SPA	Red Bull MotoGP Rookies Cup	KTM	**25'53.312**	139.2	1.224
8	8	23	**Alex MILLAN**	SPA	Red Bull MotoGP Rookies Cup	KTM	**25'53.471**	139.2	1.383
9	7	84	**Zonta VAN DEN GOORB**	NED	Red Bull MotoGP Rookies Cup	KTM	**25'53.531**	139.2	1.443
10	6	7	**Daniel MUÑOZ**	SPA	Red Bull MotoGP Rookies Cup	KTM	**25'56.285**	139.2	4.197
11	5	19	**Scott OGDEN**	GBR	Red Bull MotoGP Rookies Cup	KTM	**25'57.841**	138.8	5.753
12	4	5	**Tatchakorn BUASRI**	THA	Red Bull MotoGP Rookies Cup	KTM	**26'14.028**	137.3	21.940
13	3	88	**Artem MARAEV**	RUS	Red Bull MotoGP Rookies Cup	KTM	**26'32.095**	135.8	40.007
14	2	37	**Pedro ACOSTA**	SPA	Red Bull MotoGP Rookies Cup	KTM	**26'53.428**	134.0	1'01.340
Not classified									
		80	**David ALONSO**	COL	Red Bull MotoGP Rookies Cup	KTM	**24'08.920**	139.3	1 lap
		33	**Izan GUEVARA**	SPA	Red Bull MotoGP Rookies Cup	KTM	**24'09.074**	139.2	1 lap
		13	**Sho NISHIMURA**	JPN	Red Bull MotoGP Rookies Cup	KTM	**22'46.797**	137.1	2 laps
		96	**Daniel HOLGADO**	SPA	Red Bull MotoGP Rookies Cup	KTM	**5'12.813**	138.2	12 laps
		6	**Phillip TONN**	GER	Red Bull MotoGP Rookies Cup	KTM	**1'53.100**	127.4	14 laps
Not started									
		29	**Billy VAN EERDE**	AUS	Red Bull MotoGP Rookies Cup	KTM			

Race condition: **Dry**
Air: 18°
Humidity: 76%
Ground: 17°

Pole Position:		**Daniel HOLGADO**	**1'41.565**	141.9 Km/h
Fastest Lap (New record):	Lap 3	**David MUÑOZ**	**1'41.664**	141.8 Km/h
Best Race Lap:	2020	**David SALVADOR**	**1'41.685**	141.7 Km/h
All Time Lap Record:	2020	**Daniel HOLGADO**	**1'41.486**	142.0 Km/h

16:50'18		**SIGHTING LAP START**
16:52'59		**WARM UP LAP START**
16:55'34		**RACE START**
16:55'35	Billy VAN EERDE	did not start
16:56'35	-	**No jump start**
16:59'07	Phillip TONN	crashed out - Rider OK
16:59'24	**David SALVADOR**	**long lap penalty**
17:01'03	Daniel HOLGADO	crashed out - Medical Centre
17:01'03	Pedro ACOSTA	crashed out - Rider OK
17:01'40	Pedro ACOSTA	re-joined race
17:12'35	**Sho NISHIMURA**	**long lap penalty due to exceeding track limit**
17:19'04	Sho NISHIMURA	retired
17:21'20	David ALONSO	crashed out
17:21'20	Izan GUEVARA	crashed out
17:23'40	**Daniel MUÑOZ**	**3 seconds penalty due to exceeding track limit**

The results are provisional until the end of the limit for protest and appeals.

Time limit for protest expires 30' after publication of the results - ..... Time: .....

DORNA DATA PROCESSING ,TIMING SERVICE DORNA DATA PROCESSING TIMING SERVICE DORNA DATA PROCESSING TIMING SERVICE DORNA DATA PROCESSING TIMING SERVICE DORNA DATA PROCESSING TIMING SERVICE DORNA DATA PROCESSING TIMING SERVICE DORNA DATA PROCESSING TIMING SERVICE DORNA DATA PROCCEESSS

Cheste, Saturday, November 14, 2020

Circuit Ricardo Tormo

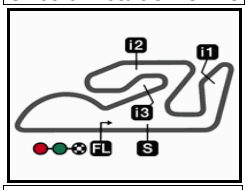

4005 m.

Results and timing service provided by TISSOT

RookiesCup

GRAN PREMIO MOTUL DE LA COMUNITAT VALENCIANA

Race Nr. 1

Top Speed & Average

	Rider	Nation	Motorcycle	Top 5 speeds					Average	Top
95	**Collin VEIJER**	**NED**	KTM	219.6	218.2	218.2	218.2	216.9	218.2	**219.6**
33	**Izan GUEVARA**	**SPA**	KTM	218.9	216.2	216.2	215.5	214.8	216.3	**218.9**
7	**Daniel MUÑOZ**	**SPA**	KTM	218.2	216.9	216.9	216.2	215.5	216.7	**218.2**
80	**David ALONSO**	**COL**	KTM	218.2	217.5	217.5	216.2	215.5	217.0	**218.2**
24	**Ivan ORTOLÁ**	**SPA**	KTM	216.9	216.2	214.2	213.5	211.5	214.5	**216.9**
38	**David SALVADOR**	**SPA**	KTM	214.8	214.2	214.2	212.8	209.6	213.1	**214.8**
89	**Marcos URIARTE**	**SPA**	KTM	214.8	214.8	214.2	213.5	213.5	214.1	**214.8**
11	**Alex ESCRIG**	**SPA**	KTM	214.2	211.5	211.5	210.9	209.6	211.2	**214.2**
84	**Zonta VAN DEN GOORBERGH**	**NED**	KTM	213.5	212.8	212.8	212.2	210.2	212.0	**213.5**
13	**Sho NISHIMURA**	**JPN**	KTM	212.8	210.2	210.2	209.6	207.1	208.9	**212.8**
34	**Mario AJI**	**INA**	KTM	212.8	210.2	210.2	209.6	209.6	210.2	**212.8**
19	**Scott OGDEN**	**GBR**	KTM	212.2	212.2	212.2	207.1	207.1	210.2	**212.2**
23	**Alex MILLAN**	**SPA**	KTM	211.5	210.9	208.9	208.9	208.9	209.8	**211.5**
37	**Pedro ACOSTA**	**SPA**	KTM	211.5	210.9	208.9	205.2	204.6	206.4	**211.5**
64	**David MUÑOZ**	**SPA**	KTM	211.5	210.2	210.2	208.3	207.7	209.3	**211.5**
5	**Tatchakorn BUASRI**	**THA**	KTM	209.6	208.3	207.7	207.1	206.4	207.8	**209.6**
88	**Artem MARAEV**	**RUS**	KTM	208.3	206.4	205.2	204.0	204.0	205.6	**208.3**
6	**Phillip TONN**	**GER**	KTM	205.8	170.1				188.0	**205.8**
96	**Daniel HOLGADO**	**SPA**	KTM	204.0	204.0	156.6			188.2	**204.6**

DORNA DATA PROCESSING ,TIMING SERVICE DORNA DATA PROCESSING TIMING SERVICE DORNA DATA PROCESSING TIMING SERVICE DORNA DATA PROCESSING TIMING SERVICE DORNA DATA PROCESSING TIMING SERVICE DORNA DATA PROCESSING TIMING SERVICE DORNA DATA PROCESSING TIMING SERVICE DORNA DATA PROCCEESSS

Cheste, Saturday, November 14, 2020

Circuit Ricardo Tormo

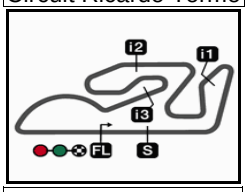

4005 m.

Results and timing service provided by TISSOT

RookiesCup

GRAN PREMIO MOTUL DE LA COMUNITAT VALENCIANA

Race Nr. 1

Fastest Laps Sequence

Lap	Race Time	Rider	Nation	Motorcycle	Time	Km/h	Riders's Lap
2	**3'31.048**	96 **Daniel HOLGADO**	SPA	KTM	**1'42.072**	141.2	2
2	**3'31.578**	38 **David SALVADOR**	SPA	KTM	**1'41.882**	141.5	2
2	**3'31.586**	24 **Ivan ORTOLÁ**	SPA	KTM	**1'41.719**	141.7	2
3	**5'13.066**	64 **David MUÑOZ**	SPA	KTM	**1'41.664**	141.8	3

DORNA DATA PROCESSING TIMING SERVICE DORNA DATA PROCESSING TIMING SERVICE DORNA DATA PROCESSING TIMING SERVICE DORNA DATA PROCESSING TIMING SERVICE DORNA DATA PROCESSING TIMING SERVICE DORNA DATA PROCESSING TIMING SERVICE DORNA DATA PROCESSING TIMING SERVICE DORNA DATA PROCESSING TIMING SERVICE DORNA DATA PROCCEESSS

Cheste, Saturday, November 14, 2020

Circuit Ricardo Tormo

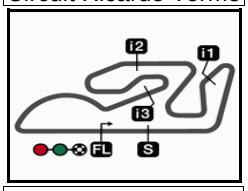

4005 m.

Results and timing service provided by TISSOT

RookiesCup

GRAN PREMIO MOTUL DE LA COMUNITAT VALENCIANA

Race Nr. 1

Chronological Analysis of Performances

** Lap / Sector time cancelled*
P Crossing the finish line in pit lane
T1 Time from finish line to 1st intermediate
T2 Time from 1st intermed. to 2nd intermed.
T3 Time from 2nd intermed. to 3rd intermed.
T4 Time from 3rd intermediate to finish line

1st 64 David MUÑOZ — Red Bull MotoGP Roo SPA

Lap	Lap Time	T1	T2	T3	T4	Speed
1	1'49.289	30.558	27.115	23.649	27.967	164.8
2	**1'42.113**	23.978	26.866	23.384	27.885	207.7
3	**1'41.664**	23.725	26.641	23.326	27.972	211.5
4	**1'44.307**	24.174	28.089	23.873	28.171	207.7
5	**1'43.267**	24.156	26.950	23.794	28.367	210.2
6	**1'42.396**	23.916	26.864	23.576	28.040	210.2
7	**1'42.757**	24.152	26.780	23.582	28.243	206.4
8	**1'42.830**	24.110	26.810	23.759	28.151	206.4
9	**1'43.203**	24.284	26.828	23.757	28.334	206.4
10	**1'43.430**	24.592	26.924	23.800	28.114	206.4
11	**1'42.777**	24.081	26.859	23.676	28.161	208.3
12	**1'43.409**	24.080	27.445	23.713	28.171	205.8
13	**1'43.681**	24.141	26.952	24.008	28.580	207.1
14	**1'43.218**	24.102	27.059	23.900	28.157	205.2
15	**1'43.747**	24.231	27.180	23.989	28.347	207.1

2nd 24 Ivan ORTOLÁ — Red Bull MotoGP Roo SPA

Lap	Lap Time	T1	T2	T3	T4	Speed
1	1'49.867	31.140	27.246	23.543	27.938	163.3
2	**1'41.719**	23.803	26.697	23.414	27.805	213.5
3	**1'42.308**	23.826	27.056	23.513	27.913	208.9
4	**1'43.361**	23.937	27.448	23.702	28.274	210.2
5	**1'43.105**	24.139	27.044	23.598	28.324	204.6
6	**1'42.678**	24.026	26.929	23.525	28.198	208.9
7	**1'42.811**	24.265	26.784	23.690	28.072	202.2
8	**1'42.959**	24.320	26.800	23.680	28.159	206.4
9	**1'43.573**	24.468	26.951	23.686	28.468	209.6
10	**1'43.142**	24.120	26.997	23.763	28.262	216.9
11	**1'42.651**	23.969	26.815	23.674	28.193	214.2
12	**1'43.582**	24.486	27.184	23.758	28.154	208.3
13	**1'43.429**	24.150	27.409	23.579	28.291	216.2
14	**1'43.133**	23.906	27.095	23.743	28.389	211.5
15	**1'43.810**	24.157	27.202	23.801	28.650	203.4

3rd 38 David SALVADOR — Red Bull MotoGP Roo SPA

Lap	Lap Time	T1	T2	T3	T4	Speed
1	1'49.696	30.831	27.032	23.382	28.451	157.3
2	**1'41.882**	23.857	26.731	23.344	27.950	212.8
3	**1'44.006**	24.006	26.892	25.195	27.913	208.3
4	**1'42.269**	23.831	26.845	23.469	28.124	214.2
5	**1'42.548**	24.049	26.800	23.453	28.246	214.8
6	**1'42.557**	23.885	26.887	23.480	28.305	209.6
7	**1'42.801**	24.018	26.898	23.529	28.356	203.4
8	**1'42.872**	23.994	26.907	23.547	28.424	203.4
9	1'43.169 *	24.140	26.902*	23.633	28.494	204.6
10	**1'43.333**	24.362	26.983	23.617	28.371	204.0
11	1'42.967 *	24.053	26.902*	23.619	28.393	204.6
12	**1'43.395**	24.235	27.156	23.642	28.362	207.1
13	**1'43.949**	24.487	27.419	23.765	28.278	208.9
14	**1'43.145**	24.069	26.894	23.721	28.461	214.2
15	**1'43.607**	24.101	27.230	23.733	28.543	207.1

4th 89 Marcos URIARTE — Red Bull MotoGP Roo SPA

Lap	Lap Time	T1	T2	T3	T4	Speed
1	1'51.393	31.680	27.688	23.747	28.278	168.5
2	1'42.296 *	23.763	26.998	23.471	28.064*	210.2
3	**1'42.181**	23.731	26.891	23.336	28.223	210.9
4	**1'42.701**	23.971	26.819	23.702	28.209	214.8
5	**1'42.690**	23.888	27.039	23.661	28.102	212.2
6	**1'43.318**	24.215	27.417	23.567	28.119	214.2
7	1'42.260 *	23.80*	26.943*	23.406	28.109	209.6
8	1'42.576 *	23.897	26.939	23.669	28.071*	212.8
9	**1'42.674**	23.964	26.962	23.691	28.057	213.5
10	**1'43.511**	24.380	27.227	23.726	28.178	207.1
11	**1'42.725**	24.004	26.920	23.679	28.122	214.8
12	**1'43.331**	24.129	27.287	23.737	28.178	213.5
13	**1'43.394**	24.195	26.997	23.595	28.607	212.8
14	**1'43.705**	24.325	27.167	23.766	28.447	202.2
15	**1'43.444**	24.014	27.224	23.887	28.319	213.5

5th 34 Mario AJI — Red Bull MotoGP Roo INA

Lap	Lap Time	T1	T2	T3	T4	Speed
1	1'49.274	30.687	26.891	23.492	28.204	156.2
2	**1'42.648**	24.539	26.814	23.302	27.993	202.2
3	**1'42.267**	23.785	26.837	23.569	28.076	208.3
4	1'43.353 *	24.097	27.043*	23.911	28.302	207.1
5	1'43.189 *	24.14*	26.923	23.777	28.348	209.6
6	**1'42.547**	23.946	26.950	23.450	28.201	207.7
7	**1'42.802**	24.290	26.815	23.561	28.136	208.3
8	**1'42.785**	24.015	26.831	23.464	28.475	209.6
9	1'43.201 *	24.185	26.870*	23.753	28.393	208.9
10	**1'43.364**	24.250	26.969	23.786	28.359	208.9
11	**1'43.073**	24.341	26.887	23.655	28.190	210.2
12	**1'43.465**	24.187	27.313	23.756	28.209	212.8
13	**1'43.405**	24.001	27.253	23.814	28.337	209.6
14	**1'43.540**	24.413	26.917	23.686	28.524	210.2
15	**1'43.860**	24.235	27.436	23.645	28.544	209.6

Fastest Lap:	David MUÑOZ	Red Bull MotoGP Roo	SPA	**1'41.664**	23.725	26.641	23.326	27.972

DORNA DATA PROCESSING ,TIMING SERVICE DORNA DATA PROCESSING TIMING SERVICE DORNA DATA PROCESSING TIMING SERVICE DORNA DATA PROCESSING TIMING SERVICE DORNA DATA PROCESSING TIMING SERVICE DORNA DATA PROCESSING TIMING SERVICE DORNA DATA PROCESSING TIMING SERVICE DORNA DATA PROCCEESSS

Cheste, Saturday, November 14, 2020

6th 95 Collin VEIJER — Red Bull MotoGP Roo NED

Lap	Lap Time	T1	T2	T3	T4	Speed
1	1'50.564	31.523	27.368	23.585	28.088	167.2
2	**1'42.471**	23.873	27.016	23.586	27.996	215.5
3	**1'42.432**	23.802	27.044	23.479	28.107	216.2
4	**1'42.804**	24.072	27.045	23.585	28.102	212.2
5	**1'43.182**	24.104	27.157	23.729	28.192	215.5
6	**1'43.115**	24.016	27.315	23.560	28.224	218.2
7	**1'42.798**	24.070	27.043	23.531	28.154	212.8
8	**1'42.453**	23.901	26.978	23.468	28.106	212.8
9	**1'42.790**	23.915	27.088	23.638	28.149	214.8
10	**1'43.371**	24.279	27.195	23.728	28.169	218.2
11	**1'43.112**	24.154	27.272	23.577	28.109	219.6
12	**1'43.344**	23.972	27.174	23.953	28.245	216.9
13	**1'43.512**	24.099	27.238	23.693	28.482	216.2
14	**1'43.190**	24.215	27.132	23.637	28.206	215.5
15	**1'43.665**	24.101	27.373	23.772	28.419	218.2

7th 11 Alex ESCRIG — Red Bull MotoGP Roo SPA

Lap	Lap Time	T1	T2	T3	T4	Speed
1	1'53.100	31.758	28.334	24.294	28.714	162.5
2	**1'42.709**	23.903	27.035	23.572	28.199	209.6
3	1'42.978 *	23.79*	27.242	23.663	28.280	207.7
4	**1'42.657**	23.830	26.990	23.576	28.261	207.1
5	**1'42.825**	23.920	27.041	23.623	28.241	206.4
6	**1'42.225**	23.785	26.877	23.480	28.083	209.6
7	**1'42.548**	23.828	27.000	23.556	28.164	214.2
8	1'42.670 *	23.858	27.008	23.559	28.245*	207.7
9	1'42.914 *	23.88*	26.907	23.746	28.380	208.9
10	**1'42.770**	23.862	27.097	23.628	28.183	207.7
11	**1'42.921**	23.989	26.983	23.716	28.233	207.7
12	**1'42.825**	23.985	27.069	23.597	28.174	205.8
13	**1'43.123**	23.975	27.140	23.739	28.269	210.9
14	**1'43.524**	24.101	27.220	23.803	28.400	211.5
15	**1'43.523**	23.996	27.142	24.012	28.373	211.5

8th 23 Alex MILLAN — Red Bull MotoGP Roo SPA

Lap	Lap Time	T1	T2	T3	T4	Speed
1	1'51.453	31.460	27.634	23.922	28.437	161.7
2	**1'42.786**	24.018	27.070	23.531	28.167	210.9
3	**1'42.653**	23.853	27.010	23.523	28.267	208.3
4	**1'43.308**	24.343	27.115	23.553	28.297	207.7
5	**1'43.144**	24.219	27.088	23.552	28.285	204.6
6	**1'43.057**	24.003	27.048	23.640	28.366	208.9
7	**1'43.137**	24.189	27.108	23.539	28.301	208.9
8	1'42.634 *	23.897	27.040*	23.509	28.188	206.4
9	**1'42.917**	23.942	27.090	23.561	28.324	208.3
10	**1'43.188**	23.981	27.207	23.572	28.428	208.9
11	**1'42.832**	23.997	27.062	23.518	28.255	206.4
12	**1'42.854**	23.944	27.050	23.577	28.283	205.8
13	**1'42.912**	23.953	27.104	23.554	28.301	207.7
14	**1'43.101**	23.885	27.171	23.648	28.397	207.7
15	**1'43.495**	23.940	27.103	23.979	28.473	211.5

9th 84 Zonta VAN DEN GO — Red Bull MotoGP Roo NED

Lap	Lap Time	T1	T2	T3	T4	Speed
1	1'50.418	30.969	27.587	23.660	28.202	161.0
2	**1'42.469**	23.840	26.955	23.640	28.034	209.6
3	**1'42.136**	23.734	26.841	23.483	28.078	212.8
4	**1'42.948**	23.779	26.808	23.938	28.423	212.8
5	**1'43.247**	24.312	27.053	23.681	28.201	213.5
6	**1'42.726**	24.081	26.971	23.525	28.149	210.2
7	**1'43.414**	24.308	26.974	23.732	28.400	210.2
8	**1'43.328**	24.051	27.076	23.631	28.570	205.8
9	**1'44.154**	24.225	27.344	23.854	28.731	204.6
10	**1'43.698**	24.244	27.326	23.675	28.453	203.4
11	**1'42.822**	24.093	26.909	23.521	28.299	204.0
12	**1'42.884**	23.989	26.934	23.580	28.381	206.4
13	**1'42.904**	23.911	27.023	23.595	28.375	206.4
14	1'42.927 *	23.98*	27.006	23.604	28.337	205.8
15	**1'43.456**	23.945	27.142	23.928	28.441	212.2

10th 7 Daniel MUÑOZ — Red Bull MotoGP Roo SPA

Lap	Lap Time	T1	T2	T3	T4	Speed
1	1'51.460	31.869	27.929	23.666	27.996	167.2
2	**1'42.335**	23.859	27.008	23.475	27.993	212.2
3	**1'42.000**	23.810	26.807	23.327	28.056	214.2
4	**1'42.193**	23.883	26.814	23.483	28.013	216.9
5	**1'42.939**	24.188	26.960	23.543	28.248	213.5
6	**1'42.755**	24.262	26.886	23.564	28.043	205.8
7	**1'42.788**	24.400	26.878	23.502	28.008	214.2
8	1'42.617 *	24.172	26.890*	23.596	27.959	215.5
9	1'43.181 *	24.432	27.043*	23.534	28.172	210.2
10	**1'43.480**	24.563	27.080	23.613	28.224	214.8
11	**1'42.931**	24.373	26.995	23.550	28.013	216.9
12	**1'43.559**	24.132	27.207	24.049	28.171	214.2
13	1'43.411 *	24.123	27.648*	23.535	28.105	216.2
14	1'42.990 *	24.343	26.939*	23.521	28.187	218.2
15	**1'44.646**	24.749	26.943	23.644	29.310	212.8

11th 19 Scott OGDEN — Red Bull MotoGP Roo GBR

Lap	Lap Time	T1	T2	T3	T4	Speed
1	1'51.689	31.842	27.726	23.713	28.408	166.4
2	**1'42.739**	23.947	27.020	23.621	28.151	212.2
3	**1'42.557**	23.856	26.909	23.582	28.210	212.2
4	**1'43.028**	24.081	26.957	23.608	28.382	212.2
5	**1'43.134**	24.249	27.007	23.529	28.349	204.6
6	**1'43.193**	24.061	26.955	23.685	28.492	206.4
7	1'43.751 *	24.140	26.971	23.628	29.012*	206.4
8	1'43.366 *	24.24*	27.055	23.709	28.356	207.1
9	**1'43.148**	24.041	27.038	23.604	28.465	207.1
10	**1'43.161**	24.135	27.044	23.624	28.358	205.8
11	**1'43.010**	24.051	26.943	23.590	28.426	206.4
12	**1'43.273**	24.101	27.125	23.598	28.449	205.8
13	**1'43.563**	24.035	27.144	23.665	28.719	205.8
14	**1'43.818**	24.204	27.107	23.816	28.691	204.0
15	**1'44.411**	24.253	27.138	23.924	29.096	205.2

12th 5 Tatchakorn BUASRI — Red Bull MotoGP Roo THA

Lap	Lap Time	T1	T2	T3	T4	Speed
1	1'53.174	31.848	28.158	24.264	28.904	170.1
2	1'43.580 *	24.26*	27.265	23.751	28.298	209.6

Fastest Lap: David MUÑOZ — Red Bull MotoGP Roo SPA **1'41.664** 23.725 26.641 23.326 27.972

DORNA DATA PROCESSING -TIMING SERVICE DORNA DATA PROCESSING TIMING SERVICE DORNA DATA PROCESSING TIMING SERVICE DORNA DATA PROCESSING TIMING SERVICE DORNA DATA PROCESSING TIMING SERVICE DORNA DATA PROCESSING TIMING SERVICE DORNA DATA PROCESSING TIMING SERVICE DORNA DATA PROCCEESSS

Race Nr. 1

RookiesCup

Lap	Lap Time	T1	T2	T3	T4	Speed
3	1'43.663	24.074	27.301	23.760	28.528	208.3
4	1'43.637 *	24.238	27.262*	23.664	28.473	207.7
5	1'43.803	24.075	27.326	23.837	28.565	207.1
6	1'43.833	24.167	27.342	23.745	28.579	206.4
7	1'44.161	24.297	27.422	23.822	28.620	205.2
8	1'44.366	24.154	27.370	24.148	28.694	204.6
9	1'44.569 *	24.351	27.467*	24.021	28.730	204.0
10	1'44.316	24.241	27.400	23.908	28.767	204.6
11	1'44.477	24.335	27.381	24.019	28.742	204.0
12	1'44.481	24.301	27.509	23.880	28.791	204.0
13	1'44.891	24.321	27.697	24.045	28.828	204.6
14	1'45.176	24.496	27.543	24.096	29.041	205.2
15	1'45.901	24.499	27.716	24.239	29.447	204.6

13th 88 Artem MARAEV — Red Bull MotoGP Roo RUS

Lap	Lap Time	T1	T2	T3	T4	Speed
1	1'53.743	32.380	28.306	24.225	28.832	166.4
2	1'44.942	24.337	27.749	23.973	28.883	208.3
3	1'44.741	24.295	27.686	23.864	28.896	206.4
4	1'46.013	24.927	27.977	24.022	29.087	205.2
5	1'45.394	24.454	27.732	24.017	29.191	204.0
6	1'45.415	24.611	27.646	23.981	29.177	202.2
7	1'44.986	24.486	27.582	23.895	29.023	204.0
8	1'44.932	24.434	27.663	23.884	28.951	202.8
9	1'45.776	25.053	27.839	23.912	28.972	202.8
10	1'45.617	24.557	27.639	23.938	29.483	202.8
11	1'44.801	24.461	27.478	23.881	28.981	202.8
12	1'45.518	24.274	28.014	24.077	29.153	203.4
13	1'45.298	24.517	27.765	23.975	29.041	203.4
14	1'48.704	25.405	28.665	24.567	30.067	201.6
15	1'46.215 *	24.808	27.770*	24.016	29.621	201.0

14th 37 Pedro ACOSTA — Red Bull MotoGP Roo SPA

Lap	Lap Time	T1	T2	T3	T4	Speed
1	1'49.161	30.239	27.241	23.511	28.170	158.7
2	1'42.147 *	23.886	26.995	23.245	28.021*	210.9
3	1'41.941	23.993	26.705	23.284	27.959	208.9
4	2'13.597	51.829	28.746	24.209	28.813	211.5
5	1'44.993	24.714	27.659	23.973	28.647	205.2
6	1'44.348	24.434	27.499	23.738	28.677	204.6
7	1'43.834	24.070	27.255	24.018	28.491	204.0
8	1'44.128	24.202	27.415	23.949	28.562	204.6
9	1'44.669 *	24.23*[illegible]	27.591	24.047	28.794	204.6
10	1'45.026	24.373	27.516	24.206	28.931	204.6
11	1'45.816	24.782	27.674	24.425	28.935	203.4
12	1'45.937	24.595	27.768	24.547	29.027	204.6
13	1'45.797	24.549	27.950	24.259	29.039	204.6
14	1'47.421	24.867	28.041	24.895	29.618	203.4
15	1'54.613	30.434	29.358	24.562	30.259	188.9

15th 80 David ALONSO — Red Bull MotoGP Roo COL

Lap	Lap Time	T1	T2	T3	T4	Speed
1	1'50.052	31.327	27.207	23.494	28.024	168.5
2	1'42.494	23.979	26.929	23.551	28.035	217.5
3	1'42.006	23.791	26.758	23.486	27.971	212.2
4	1'43.014	23.842	27.016	23.916	28.240	210.2
5	1'43.455	24.470	27.029	23.811	28.145	208.9
6	1'42.482	24.055	26.866	23.530	28.031	212.8
7	1'42.702	24.234	26.872	23.586	28.010	213.5
8	1'42.688	24.082	26.909	23.603	28.094	213.5
9	1'43.051	24.302	26.904	23.555	28.290	212.8
10	1'43.514	24.076	27.011	23.916	28.511	210.9
11	1'43.437	24.415	27.304	23.661	28.057	211.5
12	1'43.299	24.040	27.181	23.805	28.273	218.2
13	1'43.558	24.035	27.350	23.768	28.405	216.2
14	1'43.168	24.153	27.097	23.602	28.316	217.5
	unfinished	24.153	27.431	23.566		215.5

16th 33 Izan GUEVARA — Red Bull MotoGP Roo SPA

Lap	Lap Time	T1	T2	T3	T4	Speed
1	1'49.858	31.046	27.139	23.515	28.158	159.5
2	1'42.904	24.097	26.942	23.778	28.087	212.8
3	1'42.133	23.737	26.784	23.515	28.097	210.9
4	1'42.827	23.772	26.856	23.831	28.368	210.2
5	1'43.210	24.078	27.069	23.683	28.380	213.5
6	1'42.452	23.997	26.806	23.532	28.117	208.9
7	1'42.794	24.072	26.857	23.690	28.175	212.8
8	1'42.880	24.265	26.937	23.521	28.157	207.7
9	1'43.435	24.340	27.304	23.569	28.222	212.8
10	1'43.402	24.203	27.136	23.861	28.202	215.5
11	1'42.754	24.074	26.792	23.758	28.130	216.2
12	1'43.484	23.924	27.269	23.821	28.470	216.2
13	1'43.434	23.998	27.322	23.855	28.259	212.8
14	1'43.507	24.438	27.119	23.579	28.371	214.8
	unfinished	23.918	27.083	23.865		218.9

17th 13 Sho NISHIMURA — Red Bull MotoGP Roo JPN

Lap	Lap Time	T1	T2	T3	T4	Speed
1	1'53.212	32.196	28.218	24.251	28.547	170.6
2	1'44.295 *	24.46*[illegible]	27.404	23.869	28.561	212.8
3	1'43.578	24.067	27.255	23.792	28.464	210.2
4	1'44.156	24.320	27.419	23.802	28.615	210.2
5	1'44.229	24.219	27.540	23.761	28.709	209.6
6	1'44.181 *	24.29*[illegible]	27.402	23.784	28.699	204.6
7	1'45.016 *	24.29*[illegible]	27.690	24.023	29.011	205.2
8	1'44.161 *	24.14*[illegible]	27.560	23.804	28.655	206.4
9	1'44.465 *	24.153	27.593	23.922	28.797*	206.4
10	1'44.369	24.189	27.540	23.900	28.740	207.1
11	1'43.849	24.055	27.239	23.771	28.784	207.1
12	1'46.469	24.183	27.454	25.924	28.908	207.1
13	1'44.817	24.340	27.578	23.988	28.911	207.1

18th 96 Daniel HOLGADO — Red Bull MotoGP Roo SPA

Lap	Lap Time	T1	T2	T3	T4	Speed
1	1'48.976	30.007	26.994	23.659	28.316	156.6
2	1'42.072	23.897	26.770	23.346	28.059	204.0
3	1'41.765 *	23.739	26.715*	23.286	28.025	204.0

19th 6 Phillip TONN — Red Bull MotoGP Roo GER

Lap	Lap Time	T1	T2	T3	T4	Speed
1	1'53.100	31.941	28.226	23.964	28.969	170.1
	unfinished	24.490	27.358	23.789		205.8

Fastest Lap:	David MUÑOZ	Red Bull MotoGP Roo SPA	**1'41.664**	23.725	26.641	23.326	27.972

DORNA DATA PROCESSING -TIMING SERVICE DORNA DATA PROCESSING TIMING SERVICE DORNA DATA PROCESSING TIMING SERVICE DORNA DATA PROCESSING TIMING SERVICE DORNA DATA PROCESSING TIMING SERVICE DORNA DATA PROCESSING TIMING SERVICE DORNA DATA PROCESSING TIMING SERVICE DORNA DATA PROCCEESSS

Circuit Ricardo Tormo

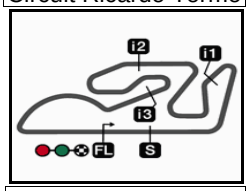

4005 m.

Results and timing service provided by TISSOT

RookiesCup

GRAN PREMIO MOTUL DE LA COMUNITAT VALENCIANA

Official Starting Grid

Race : 15 laps = 60.075 km

1	**3** 1'42.000 **38 David SALVADOR** KTM	**2** 1'41.736 **37 Pedro ACOSTA** KTM	**1** 1'41.565 **96 Daniel HOLGADO** KTM
2	**6** 1'42.255 **11 Alex ESCRIG** KTM	**5** 1'42.166 **34 Mario AJI** KTM	**4** 1'42.089 **33 Izan GUEVARA** KTM
3	**9** 1'42.572 **23 Alex MILLAN** KTM	**8** 1'42.469 **24 Ivan ORTOLÁ** KTM	**7** 1'42.370 **84 Zonta VAN DEN GOORBERGH** KTM
4	**12** 1'42.672 **7 Daniel MUÑOZ** KTM	**11** 1'42.607 **80 David ALONSO** KTM	**10** 1'42.606 **64 David MUÑOZ** KTM
5	**15** 1'43.057 **95 Collin VEIJER** KTM	**14** 1'42.752 **89 Marcos URIARTE** KTM	**13** 1'42.702 **19 Scott OGDEN** KTM
6	**18** 1'43.706 **13 Sho NISHIMURA** KTM	**17** 1'43.663 **6 Phillip TONN** KTM	**16** 1'43.073 **5 Tatchakorn BUASRI** KTM
7		**20** 1'47.277 **29 Billy VAN EERDE** KTM	**19** 1'44.130 **88 Artem MARAEV** KTM

FIM MotoGP Stewards long lap penalty for rider #38

The results are provisional until the end of the limit for protest and appeals and until the ratification of the Event Management Committee.

Time limit for protest expires 60' at the latest after publication of the results - . ..... Time: .....

DORNA DATA PROCESSING TIMING SERVICE DORNA DATA PROCESSING TIMING SERVICE DORNA DATA PROCESSING TIMING SERVICE DORNA DATA PROCESSING TIMING SERVICE DORNA DATA PROCESSING TIMING SERVICE DORNA DATA PROCESSING TIMING SERVICE DORNA DATA PROCESSING TIMING SERVICE DORNA DATA PROCCEESSS

Cheste, Saturday, November 14, 2020

Circuit Ricardo Tormo

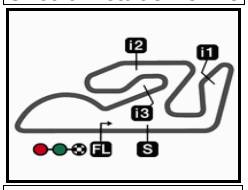

4005 m.

Results and timing service provided by TISSOT

RookiesCup

GRAN PREMIO MOTUL DE LA COMUNITAT VALENCIANA

Race Nr. 1

Lap Chart

Pos	1	2	3	4	5	6	7	8	9	10	11	12	13	14	15	16	17	18	19	20
Grid	96	37	38	33	34	11	84	24	23	64	80	7	19	89	95	5	6	13	88	29

Laps																				
1	96	37	34	64	38	33	24	80	84	95	89	23	7	19	11	6	5	13	88	
2	96	37	64	38	24	34	80	33	84	95	89	7	23	19	11	5	13	88		
3	96	64	37	24	34	80	33	84	95	38	7	89	23	19	11	5	13	88		
4	24	64	34	80	33	38	84	7	95	89	19	23	11	5	13	88	37			
5	24	38	64	34	7	33	80	84	89	95	19	23	11	5	13	88	37			
6	38	64	24	34	33	80	7	84	95	89	19	23	11	5	13	88	37			
7	38	64	24	34	33	80	7	89	84	95	11	23	19	5	13	88	37			
8	64	38	24	34	80	33	7	89	95	84	11	23	19	5	13	88	37			
9	38	64	80	34	89	7	24	33	95	11	84	23	19	5	13	88	37			
10	38	64	34	80	24	89	7	33	95	11	23	84	19	5	13	88	37			
11	64	38	24	89	34	33	7	80	95	11	23	84	19	5	13	88	37			
12	64	38	89	24	34	33	80	7	95	11	23	84	19	5	13	88	37			
13	89	64	24	34	38	33	7	80	95	11	23	84	19	5	13	88	37			
14	24	64	38	7	89	34	80	33	95	11	23	84	19	5	88	37				
15	64	24	38	89	34	95	7	11	23	84	19	5	88	37						

Winner Lapped rider

DORNA DATA PROCESSING -TIMING SERVICE DORNA DATA PROCESSING TIMING SERVICE DORNA DATA PROCESSING TIMING SERVICE DORNA DATA PROCESSING TIMING SERVICE DORNA DATA PROCESSING TIMING SERVICE DORNA DATA PROCESSING TIMING SERVICE DORNA DATA PROCESSING TIMING SERVICE DORNA DATA PROCCEESSS

Cheste, Saturday, November 14, 2020

Circuit Ricardo Tormo

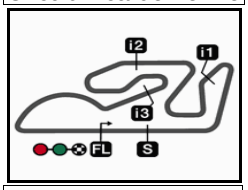

4005 m.

Results and timing service provided by TISSOT

RookiesCup

GRAN PREMIO MOTUL DE LA COMUNITAT VALENCIANA

Race Nr. 1

Fastest Lap of Each Rider

		Rider	Nation	Team	Motorcycle	Time	Lap	Total	Gap	
1	64	**David MUÑOZ**	SPA	Red Bull MotoGP Rookies Cup	KTM	**1'41.664**	3	15		
2	24	**Ivan ORTOLÁ**	SPA	Red Bull MotoGP Rookies Cup	KTM	**1'41.719**	2	15	0.055	0.055
3	38	**David SALVADOR**	SPA	Red Bull MotoGP Rookies Cup	KTM	**1'41.882**	2	15	0.218	0.163
4	37	**Pedro ACOSTA**	SPA	Red Bull MotoGP Rookies Cup	KTM	**1'41.941**	3	15	0.277	0.059
5	7	**Daniel MUÑOZ**	SPA	Red Bull MotoGP Rookies Cup	KTM	**1'42.000**	3	15	0.336	0.059
6	80	**David ALONSO**	COL	Red Bull MotoGP Rookies Cup	KTM	**1'42.006**	3	14	0.342	0.006
7	96	**Daniel HOLGADO**	SPA	Red Bull MotoGP Rookies Cup	KTM	**1'42.072**	2	3	0.408	0.066
8	33	**Izan GUEVARA**	SPA	Red Bull MotoGP Rookies Cup	KTM	**1'42.133**	3	14	0.469	0.061
9	84	**Zonta VAN DEN GOORBER**	NED	Red Bull MotoGP Rookies Cup	KTM	**1'42.136**	3	15	0.472	0.003
10	89	**Marcos URIARTE**	SPA	Red Bull MotoGP Rookies Cup	KTM	**1'42.181**	3	15	0.517	0.045
11	11	**Alex ESCRIG**	SPA	Red Bull MotoGP Rookies Cup	KTM	**1'42.225**	6	15	0.561	0.044
12	34	**Mario AJI**	INA	Red Bull MotoGP Rookies Cup	KTM	**1'42.267**	3	15	0.603	0.042
13	95	**Collin VEIJER**	NED	Red Bull MotoGP Rookies Cup	KTM	**1'42.432**	3	15	0.768	0.165
14	19	**Scott OGDEN**	GBR	Red Bull MotoGP Rookies Cup	KTM	**1'42.557**	3	15	0.893	0.125
15	23	**Alex MILLAN**	SPA	Red Bull MotoGP Rookies Cup	KTM	**1'42.653**	3	15	0.989	0.096
16	13	**Sho NISHIMURA**	JPN	Red Bull MotoGP Rookies Cup	KTM	**1'43.578**	3	13	1.914	0.925
17	5	**Tatchakorn BUASRI**	THA	Red Bull MotoGP Rookies Cup	KTM	**1'43.663**	3	15	1.999	0.085
18	88	**Artem MARAEV**	RUS	Red Bull MotoGP Rookies Cup	KTM	**1'44.741**	3	15	3.077	1.078

DORNA DATA PROCESSING ,TIMING SERVICE DORNA DATA PROCESSING TIMING SERVICE DORNA DATA PROCESSING TIMING SERVICE DORNA DATA PROCESSING TIMING SERVICE DORNA DATA PROCESSING TIMING SERVICE DORNA DATA PROCESSING TIMING SERVICE DORNA DATA PROCESSING TIMING SERVICE DORNA DATA PROCCEESSS

Cheste, Saturday, November 14, 2020

Circuit Ricardo Tormo

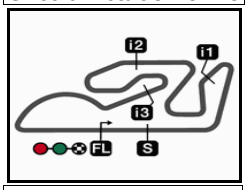

4005 m.

Results and timing service provided by TISSOT

RookiesCup

GRAN PREMIO MOTUL DE LA COMUNITAT VALENCIANA

Race Nr. 1

Analysis by Lap

Num Lap Time Gap

Lap 1

96	1'48.976	
37	1'49.161	0.185
34	1'49.274	0.298
64	1'49.289	0.313
38	1'49.696	0.720
33	1'49.858	0.882
24	1'49.867	0.891
80	1'50.052	1.076
84	1'50.418	1.442
95	1'50.564	1.588
89	1'51.393	2.417
23	1'51.453	2.477
7	1'51.460	2.484
19	1'51.689	2.713
11	1'53.100	4.124
6	1'53.100	4.124
5	1'53.174	4.198
13	1'53.212	4.236
88	1'53.743	4.767

Lap 2

96	1'42.072	
37	1'42.147	0.260
64	1'42.113	0.354
38	1'41.882	0.530
24	1'41.719	0.538
34	1'42.648	0.874
80	1'42.494	1.498
33	1'42.904	1.714
84	1'42.469	1.839
95	1'42.471	1.987
89	1'42.296	2.641
7	1'42.335	2.747
23	1'42.786	3.191
19	1'42.739	3.380
11	1'42.709	4.761
5	1'43.580	5.706
13	1'44.295	6.459
88	1'44.942	7.637

Lap 3

96	1'41.765	
64	1'41.664	0.253
37	1'41.941	0.436
24	1'42.308	1.081
34	1'42.267	1.376
80	1'42.006	1.739
33	1'42.133	2.082
84	1'42.136	2.210
95	1'42.432	2.654
38	1'44.006	2.771
7	1'42.000	2.982
89	1'42.181	3.057
23	1'42.653	4.079
19	1'42.557	4.172
11	1'42.978	5.974
5	1'43.663	7.604
13	1'43.578	8.272
88	1'44.741	10.613

Lap 4

24	1'43.361	
64	1'44.307	0.118
34	1'43.353	0.287
80	1'43.014	0.311
33	1'42.827	0.467
38	1'42.269	0.598
84	1'42.948	0.716
7	1'42.193	0.733
95	1'42.804	1.016
89	1'42.701	1.316
19	1'43.028	2.758
23	1'43.308	2.945
11	1'42.657	4.189
5	1'43.637	6.799
13	1'44.156	7.986
88	1'46.013	12.184
37	2'13.597	29.591

Lap 5

24	1'43.105	
38	1'42.548	0.041
64	1'43.267	0.280
34	1'43.189	0.371
7	1'42.939	0.567
33	1'43.210	0.572
80	1'43.455	0.661
84	1'43.247	0.858
89	1'42.690	0.901
95	1'43.182	1.093
19	1'43.134	2.787
23	1'43.144	2.984
11	1'42.825	3.909
5	1'43.803	7.497
13	1'44.229	9.110
88	1'45.394	14.473
37	1'44.993	31.479

Lap 6

38	1'42.557	
64	1'42.396	0.078
24	1'42.678	0.080
34	1'42.547	0.320
33	1'42.452	0.426
80	1'42.482	0.545
7	1'42.755	0.724
84	1'42.726	0.986
95	1'43.115	1.610
89	1'43.318	1.621
19	1'43.193	3.382
23	1'43.057	3.443
11	1'42.225	3.536
5	1'43.833	8.732
13	1'44.181	10.693
88	1'45.415	17.290
37	1'44.348	33.229

Lap 7

38	1'42.801	
64	1'42.757	0.034
24	1'42.811	0.090
34	1'42.802	0.321
33	1'42.794	0.419
80	1'42.702	0.446
7	1'42.788	0.711
89	1'42.260	1.080
84	1'43.414	1.599
95	1'42.798	1.607
11	1'42.548	3.283
23	1'43.137	3.779
19	1'43.751	4.332
5	1'44.161	10.092
13	1'45.016	12.908
88	1'44.986	19.475
37	1'43.834	34.262

Lap 8

64	1'42.830	
38	1'42.872	0.008
24	1'42.959	0.185
34	1'42.785	0.242
80	1'42.688	0.270
33	1'42.880	0.435
7	1'42.617	0.464
89	1'42.576	0.792
95	1'42.453	1.196
84	1'43.328	2.063
11	1'42.670	3.089
23	1'42.634	3.549
19	1'43.366	4.834
5	1'44.366	11.594
13	1'44.161	14.205
88	1'44.932	21.543
37	1'44.128	35.526

Lap 9

38	1'43.169	
64	1'43.203	0.026
80	1'43.051	0.144
34	1'43.201	0.266
89	1'42.674	0.289
7	1'43.181	0.468
24	1'43.573	0.581
33	1'43.435	0.693
95	1'42.790	0.809
11	1'42.914	2.826
84	1'44.154	3.040
23	1'42.917	3.289
19	1'43.148	4.805
5	1'44.569	12.986
13	1'44.465	15.493
88	1'45.776	24.142
37	1'44.669	37.018

Lap 10

38	1'43.333	
64	1'43.430	0.123
34	1'43.364	0.297
80	1'43.514	0.325
24	1'43.142	0.390
89	1'43.511	0.467
7	1'43.480	0.615
33	1'43.402	0.762
95	1'43.371	0.847
11	1'42.770	2.263
23	1'43.188	3.144
84	1'43.698	3.405
19	1'43.161	4.633
5	1'44.316	13.969
13	1'44.369	16.529
88	1'45.617	26.426
37	1'45.026	38.711

Lap 11

64	1'42.777	
38	1'42.967	0.067
24	1'42.651	0.141
89	1'42.725	0.292
34	1'43.073	0.470
33	1'42.754	0.616
7	1'42.931	0.646
80	1'43.437	0.862
95	1'43.112	1.059
11	1'42.921	2.284
23	1'42.832	3.076
84	1'42.822	3.327
19	1'43.010	4.743
5	1'44.477	15.546
13	1'43.849	17.478
88	1'44.801	28.327
37	1'45.816	41.627

Lap 12

64	1'43.409	
38	1'43.395	0.053
89	1'43.331	0.214
24	1'43.582	0.314
34	1'43.465	0.526
33	1'43.484	0.691
80	1'43.299	0.752
7	1'43.559	0.796
95	1'43.344	0.994
11	1'42.825	1.700
23	1'42.854	2.521
84	1'42.884	2.802
19	1'43.273	4.607
5	1'44.481	16.618
13	1'46.469	20.538
88	1'45.518	30.436
37	1'45.937	44.155

Lap 13

89	1'43.394	
64	1'43.681	0.073
24	1'43.429	0.135
34	1'43.405	0.323
38	1'43.949	0.394
33	1'43.434	0.517
7	1'43.411	0.599
80	1'43.558	0.702
95	1'43.512	0.898
11	1'43.123	1.215
23	1'42.912	1.825
84	1'42.904	2.098
19	1'43.563	4.562
5	1'44.891	17.901
13	1'44.817	21.747
88	1'45.298	32.126
37	1'45.797	46.344

Lap 14

24	1'43.133	
64	1'43.218	0.023
38	1'43.145	0.271
7	1'42.990	0.321
89	1'43.705	0.437
34	1'43.540	0.595
80	1'43.168	0.602
33	1'43.507	0.756
95	1'43.190	0.820
11	1'43.524	1.471
23	1'43.101	1.658
84	1'42.927	1.757
19	1'43.818	5.112
5	1'45.176	19.809
88	1'48.704	37.562
37	1'47.421	50.497

Lap 15

64	1'43.747	
24	1'43.810	0.040
38	1'43.607	0.108
89	1'43.444	0.111
34	1'43.860	0.685
95	1'43.665	0.715
7	1'44.646	1.197
11	1'43.523	1.224
23	1'43.495	1.383
84	1'43.456	1.443
19	1'44.411	5.753
5	1'45.901	21.940
88	1'46.215	40.007
37	1'54.613	1'01.340

Lapped rider

DORNA DATA PROCESSING ,TIMING SERVICE DORNA DATA PROCESSING TIMING SERVICE DORNA DATA PROCESSING TIMING SERVICE DORNA DATA PROCESSING TIMING SERVICE DORNA DATA PROCESSING TIMING SERVICE DORNA DATA PROCESSING TIMING SERVICE DORNA DATA PROCESSING TIMING SERVICE DORNA DATA PROCCEESSS

Cheste, Saturday, November 14, 2020

Circuit Ricardo Tormo

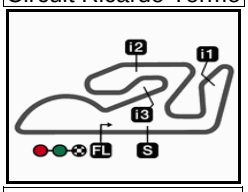

4005 m.

Results and timing service provided by TISSOT

RookiesCup

GRAN PREMIO MOTUL DE LA COMUNITAT VALENCIANA

After the **Race Nr. 1**

Event Best Maximum Speed

	Rider	Nation	Team	Motorcycle	Km/h	
95	**Collin VEIJER**	**NED**	Red Bull MotoGP Rookies Cup	KTM	**219.6**	Race Nr. 1
33	**Izan GUEVARA**	**SPA**	Red Bull MotoGP Rookies Cup	KTM	**218.9**	Race Nr. 1
80	**David ALONSO**	**COL**	Red Bull MotoGP Rookies Cup	KTM	**218.2**	Race Nr. 1
7	**Daniel MUÑOZ**	**SPA**	Red Bull MotoGP Rookies Cup	KTM	**218.2**	Race Nr. 1
37	**Pedro ACOSTA**	**SPA**	Red Bull MotoGP Rookies Cup	KTM	**216.9**	Free Practice Nr. 1
24	**Ivan ORTOLÁ**	**SPA**	Red Bull MotoGP Rookies Cup	KTM	**216.9**	Race Nr. 1
13	**Sho NISHIMURA**	**JPN**	Red Bull MotoGP Rookies Cup	KTM	**215.5**	Free Practice Nr. 1
11	**Alex ESCRIG**	**SPA**	Red Bull MotoGP Rookies Cup	KTM	**214.8**	Qualifying
38	**David SALVADOR**	**SPA**	Red Bull MotoGP Rookies Cup	KTM	**214.8**	Race Nr. 1
96	**Daniel HOLGADO**	**SPA**	Red Bull MotoGP Rookies Cup	KTM	**214.8**	Free Practice Nr. 2
89	**Marcos URIARTE**	**SPA**	Red Bull MotoGP Rookies Cup	KTM	**214.8**	Race Nr. 1
84	**Zonta VAN DEN GOORBER**	**NED**	Red Bull MotoGP Rookies Cup	KTM	**214.2**	Qualifying
5	**Tatchakorn BUASRI**	**THA**	Red Bull MotoGP Rookies Cup	KTM	**213.5**	Qualifying
34	**Mario AJI**	**INA**	Red Bull MotoGP Rookies Cup	KTM	**212.8**	Race Nr. 1
23	**Alex MILLAN**	**SPA**	Red Bull MotoGP Rookies Cup	KTM	**212.8**	Free Practice Nr. 2
29	**Billy VAN EERDE**	**AUS**	Red Bull MotoGP Rookies Cup	KTM	**212.2**	Free Practice Nr. 2
19	**Scott OGDEN**	**GBR**	Red Bull MotoGP Rookies Cup	KTM	**212.2**	Race Nr. 1
64	**David MUÑOZ**	**SPA**	Red Bull MotoGP Rookies Cup	KTM	**211.5**	Race Nr. 1
6	**Phillip TONN**	**GER**	Red Bull MotoGP Rookies Cup	KTM	**210.9**	Free Practice Nr. 2
88	**Artem MARAEV**	**RUS**	Red Bull MotoGP Rookies Cup	KTM	**210.9**	Free Practice Nr. 1

DORNA DATA PROCESSING -TIMING SERVICE DORNA DATA PROCESSING TIMING SERVICE DORNA DATA PROCESSING TIMING SERVICE DORNA DATA PROCESSING TIMING SERVICE DORNA DATA PROCESSING TIMING SERVICE DORNA DATA PROCESSING TIMING SERVICE DORNA DATA PROCESSING TIMING SERVICE DORNA DATA PROCCEESSS

Cheste, Saturday, November 14, 2020

Circuit Ricardo Tormo

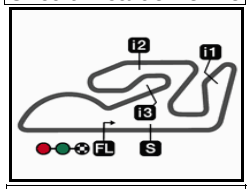

4005 m.

Results and timing service provided by TISSOT

After the **GRAN PREMIO MOTUL DE LA COMUNITAT VALENCIANA**

RookiesCup

2020 Riders Performance

(Qualifying Position - Starting Position - Race Position)

	Rider	*Points*	AUT	AUT	STY	STY	ARA	ARA	TER	TER	EUR	EUR	VAL	*VAL*							
1	**ACOSTA Pedro**	**198**	3	3	1	1	1	1	2	2	1	1	2								
			2-1	3-1	1-1	1-1	1-1	1-1	2-2	2-10	1-NC	1-2	2-14	-	-	-	-	-	-	-	-
2	**ORTOLÁ Ivan**	**144**	5	5	9	9	11	11	10	10	8	8	8								
			4-NC	5-6	9-5	9-2	11-3	11-3	10-1	10-3	8-NC	8-6	8-2	-	-	-	-	-	-	-	-
3	**ALONSO David**	**137**	4	4	5	5	3	3	9	9	13	13	11								
			3-4	4-4	4-4	5-4	3-5	3-2	9-3	9-1	13-NC	13-4	11-NC	-	-	-	-	-	-	-	-
4	**MUÑOZ David**	**125**	7	7	3	3	4	4	1	1	5	5	10								
			5-2	7-2	2-3	3-8	4-NC	4-NC	1-4	1-9	5-NC	5-3	10-1	-	-	-	-	-	-	-	-
5	**SALVADOR David**	**124**	10	10	10	10	6	6	6	6	3	3	3								
			9-5	10-16	10-7	10-5	6-4	6-5	6-5	6-8	3-1	3-7	3-3	-	-	-	-	-	-	-	-
6	**HOLGADO Daniel**	**113**	6	6	4	4	2	2	3	3	2	2	1								
			12-3	6-3	3-2	4-NC	2-2	2-NC	3-NC	3-4	2-13	2-1	1-NC	-	-	-	-	-	-	-	-
7	**MUÑOZ Daniel**	**101**	1	1	2	2	12	12	11	11	7	7	12								
			1-18	1-5	8-6	2-3	12-7	12-6	11-6	11-2	7-7	7-NL	12-10	-	-	-	-	-	-	-	-
8	**VAN DEN GOORBERGH Zonta**	**75**	18	18	11	11	5	5	15	15	19	19	7								
			16-9	17-8	11-12	11-6	26-18	5-8	15-7	15-12	19-4	19-11	7-9	-	-	-	-	-	-	-	-
9	**AJI Mario**	**65**	14	14	16	16	17	17	8	8	4	4	5								
			20-13	14-19	16-14	16-12	17-12	17-11	8-11	8-11	4-2	4-10	5-5	-	-	-	-	-	-	-	-
10	**GUEVARA Izan**	**59**			14	14	7	7	5	5	6	6	4								
			-	-	14-18	14-11	7-9	7-4	5-10	5-5	6-10	6-5	4-NC	-	-	-	-	-	-	-	-
11	**VAN EERDE Billy**	**58**	20	20	8	8	9	9	13	13	14	14	20								
			18-15	19-7	7-11	8-NC	9-6	9-7	13-8	13-NC	14-3	14-NL	-NS	-	-	-	-	-	-	-	-
12	**VEIJER Collin**	**57**	12	12	7	7	10	10	4	4	17	17	15								
			11-14	12-10	6-10	7-7	10-NC	10-9	4-NC	4-7	17-NC	17-8	15-6	-	-	-	-	-	-	-	-
13	**URIARTE Marcos**	**48**	9	9	NC	NC	14	14	7	7	11	11	14								
			7-12	9-17	-NS	-NS	14-15	14-10	7-9	7-6	11-NC	11-9	14-4	-	-	-	-	-	-	-	-

NC=Not classified NL=Not finished first lap NP=Not started race re-start N2=Not finished first lap race re-start EX=Excluded NS=Not Started DS=Disqualified

DORNA DATA PROCESSING .TIMING SERVICE DORNA DATA PROCESSING TIMING SERVICE DORNA DATA PROCESSING TIMING SERVICE DORNA DATA PROCESSING TIMING SERVICE DORNA DATA PROCESSING TIMING SERVICE DORNA DATA PROCESSING TIMING SERVICE DORNA DATA PROCESSING TIMING SERVICE DORNA DATA PROCCEESSS

Cheste, Saturday, November 14, 2020

	Rider	Points	AUT	AUT	STY	STY	ARA	ARA	TER	TER	EUR	EUR	VAL	VAL							
14	BERTELLE Matteo	41	8	8			8	8	16	16	18	18									
			6-8	8-9	-	-	8-8	8-NC	16-13	16-14	18-6	18-13	-	-	-	-	-	-	-	-	-
15	DETTWILER Noah	39	21	21	12	12	20	20	23	23	15	15									
			21-6	20-14	12-8	12-9	20-14	20-14	23-18	23-20	15-8	15-NC	-	-	-	-	-	-	-	-	-
16	MILLAN Alex	34	11	11	17	17	21	21	12	12	20	20	9								
			10-10	11-22	17-15	17-10	25-21	21-13	12-NC	12-15	20-9	20-14	9-8	-	-	-	-	-	-	-	-
17	ESCRIG Alex	33	2	2	6	6	22	22	24	24	12	12	6								
			8-NC	2-15	5-13	6-NC	22-13	22-NC	24-14	24-16	12-5	12-12	6-7	-	-	-	-	-	-	-	-
18	OGDEN Scott	29	17	17	NC	NC	13	13	14	14	9	9	13								
			15-11	16-13	-NS	-NS	13-11	13-12	14-12	14-13	9-NC	9-NL	13-11	-	-	-	-	-	-	-	-
19	PLANQUES Gabin	24	19	19	13	13	16	16	20	20											
			17-7	18-11	13-9	13-14	16-NC	16-15	20-19	20-18	-	-	-	-	-	-	-	-	-	-	-
20	BUASRI Tatchakorn	16	15	15			18	18	19	19	21	21	16								
			13-NC	-NS	-	-	18-10	18-17	19-15	19-NC	21-11	21-17	16-12	-	-	-	-	-	-	-	-
21	MARAEV Artem	8	22	22	18	18	15	15	18	18	22	22	19								
			22-NC	21-20	18-17	18-13	15-16	15-16	18-17	18-17	22-14	22-16	19-13	-	-	-	-	-	-	-	-
22	LUNETTA Luca	6	16	16	21	21	19	19	17	17	16	16									
			14-NC	15-18	21-NC	21-15	19-19	19-18	17-16	17-19	16-12	16-15	-	-	-	-	-	-	-	-	-
23	NISHIMURA Sho	4	13	13	15	15							18								
			19-19	13-12	15-16	15-NC	-	-	-	-	-	-	18-NC	-	-	-	-	-	-	-	-
24	PERRIN Bartholomé	0	24	24	19	19	24	24	22	22	23	23									
			24-17	23-24	19-19	19-16	24-20	24-19	22-20	22-22	23-NC	23-NC	-	-	-	-	-	-	-	-	-
25	LANDERS Rocco	0	25	25	22	22															
			25-16	24-23	22-NC	22-17	-	-	-	-	-	-	-	-	-	-	-	-	-	-	-
26	TONN Phillip	0	23	23	20	20	23	23	21	21	10	10	17								
			23-NC	22-21	20-NC	20-18	23-17	23-NC	21-NC	21-21	10-NC	10-NL	17-NC	-	-	-	-	-	-	-	-

NC=Not classified NL=Not finished first lap NP=Not started race re-start N2=Not finished first lap race re-start EX=Excluded NS=Not Started DS=Disqualified

DORNA DATA PROCESSING .TIMING SERVICE DORNA DATA PROCESSING TIMING SERVICE DORNA DATA PROCESSING TIMING SERVICE DORNA DATA PROCESSING TIMING SERVICE DORNA DATA PROCESSING TIMING SERVICE DORNA DATA PROCESSING TIMING SERVICE DORNA DATA PROCESSING TIMING SERVICE DORNA DATA PROCCEESSS

Circuit Ricardo Tormo

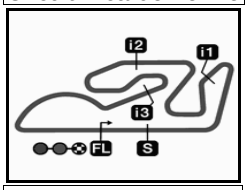

4005 m.

Results and timing service provided by TISSOT

RookiesCup

GRAN PREMIO MOTUL DE LA COMUNITAT VALENCIANA

Championship Classification

	Rider	Nation	Points	AUT	AUT	STY	STY	ARA	ARA	TER	TER	EUR	EUR	VAL	VAL
1	**ACOSTA Pedro**	SPA	**198**	25	25	25	25	25	25	20	6	-	20	2
2	**ORTOLÁ Ivan**	SPA	**144**	-	10	11	20	16	16	25	16	-	10	20
3	**ALONSO David**	COL	**137**	13	13	13	13	11	20	16	25	-	13	-
4	**MUÑOZ David**	SPA	**125**	20	20	16	8	-	-	13	7	-	16	25
5	**SALVADOR David**	SPA	**124**	11	0	9	11	13	11	11	8	25	9	16
6	**HOLGADO Daniel**	SPA	**113**	16	16	20	-	20	-	-	13	3	25	-
7	**MUÑOZ Daniel**	SPA	**101**	0	11	10	16	9	10	10	20	9	-	6
8	**VAN DEN GOORBERGH Zor**	NED	**75**	7	8	4	10	0	8	9	4	13	5	7
9	**AJI Mario**	INA	**65**	3	0	2	4	4	5	5	5	20	6	11
10	**GUEVARA Izan**	SPA	**59**	-	-	0	5	7	13	6	11	6	11	-
11	**VAN EERDE Billy**	AUS	**58**	1	9	5	-	10	9	8	-	16	-	-
12	**VEIJER Collin**	NED	**57**	2	6	6	9	-	7	-	9	-	8	10
13	**URIARTE Marcos**	SPA	**48**	4	0	-	-	1	6	7	10	-	7	13
14	**BERTELLE Matteo**	ITA	**41**	8	7	-	-	8	-	3	2	10	3	-
15	**DETTWILER Noah**	SWI	**39**	10	2	8	7	2	2	0	0	8	-	-
16	**MILLAN Alex**	SPA	**34**	6	0	1	6	0	3	-	1	7	2	8
17	**ESCRIG Alex**	SPA	**33**	-	1	3	-	3	-	2	0	11	4	9
18	**OGDEN Scott**	GBR	**29**	5	3	-	-	5	4	4	3	-	-	5
19	**PLANQUES Gabin**	FRA	**24**	9	5	7	2	-	1	0	0	-	-	-
20	**BUASRI Tatchakorn**	THA	**16**	-	-	-	-	6	0	1	-	5	0	4
21	**MARAEV Artem**	RUS	**8**	-	0	0	3	0	0	0	0	2	0	3
22	**LUNETTA Luca**	ITA	**6**	-	0	-	1	0	0	0	0	4	1	-
23	**NISHIMURA Sho**	JPN	**4**	0	4	0	-	-	-	-	-	-	-	-
24	**PERRIN Bartholomé**	FRA	**0**	0	0	0	0	0	0	0	0	-	-	-
25	**LANDERS Rocco**	USA	**0**	0	0	-	0	-	-	-	-	-	-	-
26	**TONN Phillip**	GER	**0**	-	0	-	0	0	-	-	0	-	-	-

DORNA DATA PROCESSING ,TIMING SERVICE DORNA DATA PROCESSING TIMING SERVICE DORNA DATA PROCESSING TIMING SERVICE DORNA DATA PROCESSING TIMING SERVICE DORNA DATA PROCESSING TIMING SERVICE DORNA DATA PROCESSING TIMING SERVICE DORNA DATA PROCESSING TIMING SERVICE DORNA DATA PROCCEESSS

Cheste, Saturday, November 14, 2020